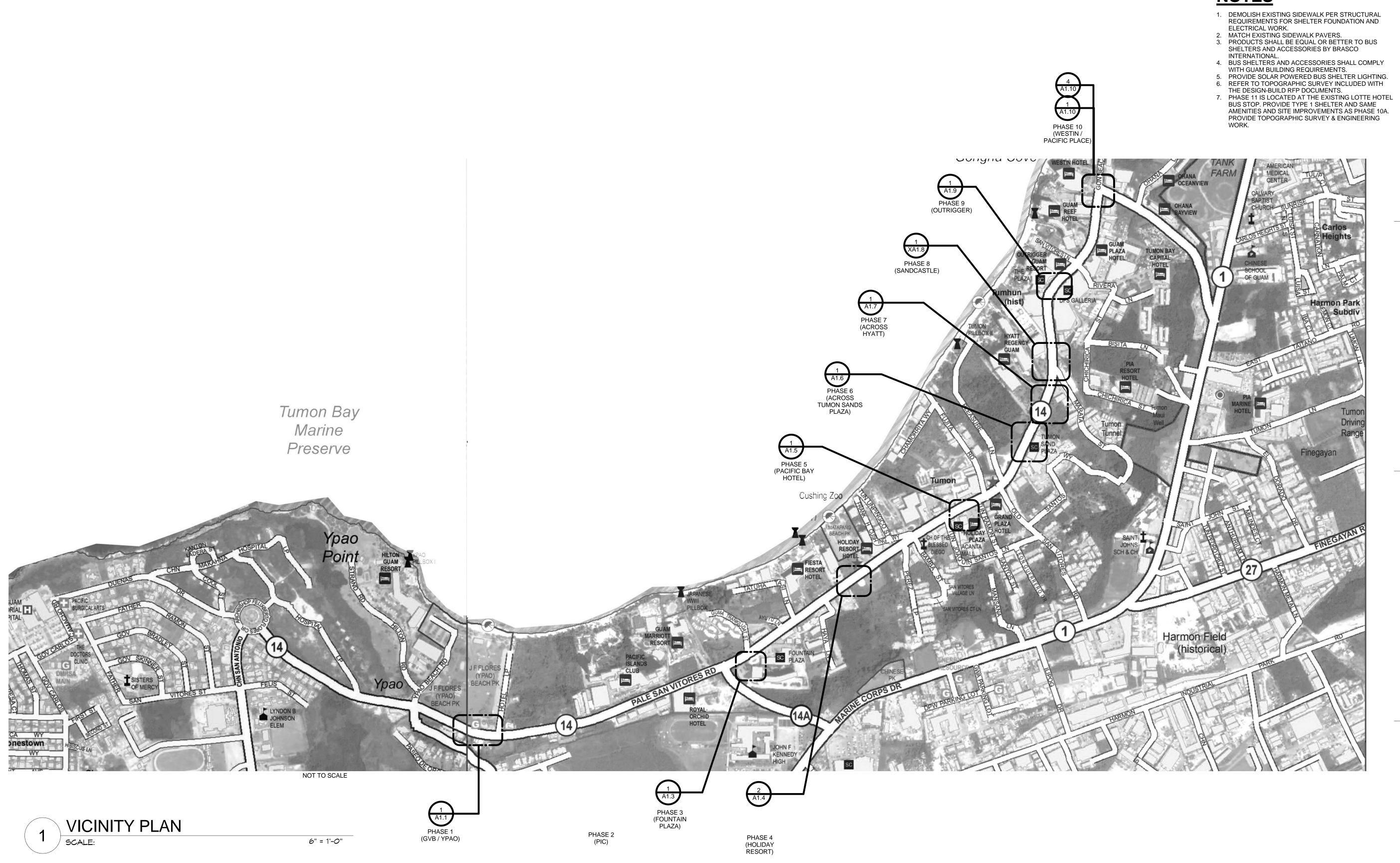


$\top$					- <b>F</b>	REVISIONS	
						Io. Description	Date
		JE					
					_		
					_		
					_		
					Γ.		
						TRMA	
						aniguchi Ruth Makio A	rchitects
					1 Te	00 Cliff Business Center, P.O. Box EA, Aga el.: (671) 475-8772 • Fax.: (67	ana, GU 96910 1) 472-3381
						Architecture	
						Planning Interior Design	
/IBOLS	5&/	ABBREV	ΙΑΤΙΟ	ONS			
_	1						
<u>OLUMNLINE</u> ETTER (IN ONE DIRECTION NUMBER	A A3-1	<u>SECTION</u> — SECTION IDENTIFICATION — CLIEFT INVERE CECTION		1 LOUVER TYPE SKIP LETTERS			
NOTHER DIRECTION)		- SHEET WHERE SECTION IS DRAWN					
DOOR SYMBOL	4 A6-2	DETAIL DETAIL IDENTIFICATION SHEET WHERE DETAIL IS DRAI	$\bigvee$	B INTERIOR ELEV. INDICATOR	ATION		
200RMARK				/			
	STORAGE	ROOM IDENTIFICATION KEY: ROOM NAME	$\bigcirc$	MATCH LINE SHADED PORTI CONSIDERED	ON IS SITE		
NINDOW TYPE							
	AP 685	NEW FINISH GRADE DRAW AT <45	C1	WALL TYPE IDE	NTIFICATION		
200M NUMBER	+ - 685	EXISTING GRADE SHOWN HORIZONTALLY	A	~~~~~ REVISION			
		(F.FL. ELEV.= 241.00, TYP.)	<u>/</u> 3		REVISION		
M ATE	H. HDME.	HIGH HARDWARE	T.C TEMP.	TOP OF CURB TEMPERED			
IMATE CTURAL	H.M. HORIZ. HR.	HOLLOW METAL HORIZONTAL HOUR	THK. T.P.	THICK TOP OF PAVEMENT			
	HGT. I.D.	HEIGHT INSIDE DIAMETER (DIM.)	T.M. TYP.	TOP OF WALL TYPICAL			
Т	INCL.	INCLUSIVE, INCLUDED OR INCLUDING INTERIOR	UNF.		NOTED		
DUT	JT.		U.O.N.	UNLESS OTHERWISE	NOTED	I HEREBY CERTIFY THAT THIS PLAN WAS	
ON TION UCTION	LT.	LIGHT	VERT. M	VERTICAL		BY ME OR UNDER MY DIRECT SUPE	
OUS CONTRACTOR	MAX. MET.	MAXIMUM METAL	W/ W/O WT.	WITH WITH OUT WEIGHT	F	Project:	
RSINK	MFR. MH. MIN.	MANUFACTURER MANHOLE MINIMUM					
R DEPTH ACTING	MIR. MISC.	MIRROR MISCELLANEOUS			_	GUAM VISITORS BUI	
MENT	MTD. MTG.	MOUNTED MOUNTING				PROJECT	
S FOUNTAIN R	0.C. 0.D. 0.F.0.I.	ON CENTER OVERFLOMN SCUPPER DR. OMNER FURNISHED	AIN				
ON ER	0.F.C.I.	OWNER INSTALLED OWNER FURNISHED CONTRACTOR INSTALLED			Т	itle:	
5	PC. PL.	PIECE PLATE				TITLE SHEET	
	PNL. PR. PRCST.	PANEL PAIR PRECAST				LOCATION PLA SYMBOLS &	
ON CAL NCY	PT.	POINT				ABBREVIATION	
JRE CAL PANEL BOARD	RAD. REF. REINF.	RADIUS REFERENCE REINFORCED OR REINFOR	CING			FINAL RFP DOCUME	ENTS
	REQ.	REQUIRED				esigned: TRMA	
ATER COOLER ON D	a	SOUTH			D	rawn: <b>TRMA</b>	
R	S. SCHED. SCR.	SCHEDULE SCREEN			С	hecked: CTC	
R DRAIN	SECT. SIM. SL.	SECTION SIMILAR SLOPE			S	upv: MMM	
TION	SPEC. SQ. S.STL.	SPECIFICATION SQUARE STAINLESS STEEL			S	cale: As indicat	ed
CONCRETE FINISH	STA. STD. STL.	STATION STANDARD STEEL				ate: 3/31/16	
E R FEET ,	STOR. STRL.	STORAGE STRUCTURAL			Pr	roject No. File No.	
	SURR. SUSP. SYM.	SURROUND SUSPENDED SYMMETRICAL			D	rawing No.	
IZED IZED IR <i>O</i> N						T1 1	
			IF SHFFT I	s less than 24" x	36"	1 1.1	
				PRINT – USE GRAPHI		Sheet N <u>o.</u> of	



 $\neg$ 

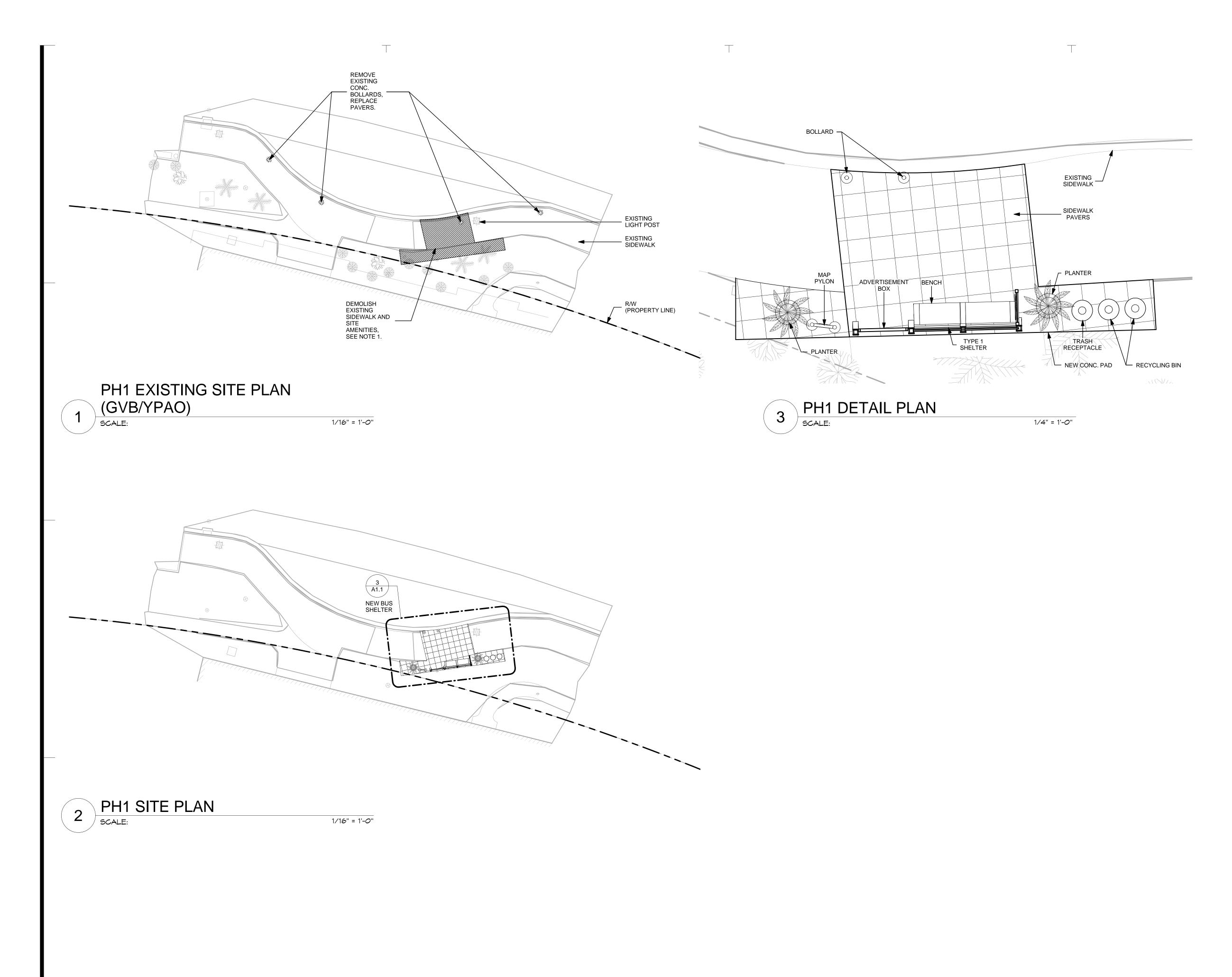
 $\top$ 

# **NOTES**

 $\top$ 

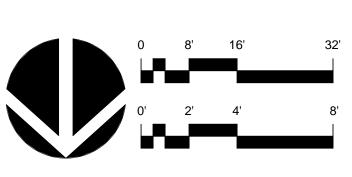
IF SHEET IS LESS THAN 24" X 36" REDUCED PRINT – USE GRAPHIC SCALES

		R	EVISION	IS	
	No.	D	escription	ſ	Date
EL					
	-	'n		▲ □	
		$\mathbf{K}$	M/	٦Ē	10
	Tani	guchi R	uth Mak		nitects
	Tel.: (6	571) 475-8	enter, P.O. Box 772 • Fax	EA, Agana, : (671)	472-3381
		itecture			
	Plan Inte	ning rior Des	ign		
			THAT THIS PL DER MY DIREC		
			DATE:		
	Pro	ject:			
	Gl	Jam VI	SITORS	BURE	AU
		TUMON	I BUS SH	HELTE	
		F	PROJEC	1	
	Title	· ·			
		VICI	NITY P	PLAN	
	F	INAL R	FP DOC	UMEN	ITS
	Desig	gned:	TRN	1A	
	Draw	n:	TRN	1A	
	Chec	ked:	стс	;	
	Supv	•	MM	Ч	
	Scale		NOT TO	SCALE:	4
	Date:		3/31	/16	
		et No. <b>0.</b>	File		
		ing No	).		
		Λ	1.	$\mathbf{\cap}$	
		H	<b>\ </b> .	U	
ES	Shee	et N <u>o.</u>	(	of	



# <u>NOTES</u>

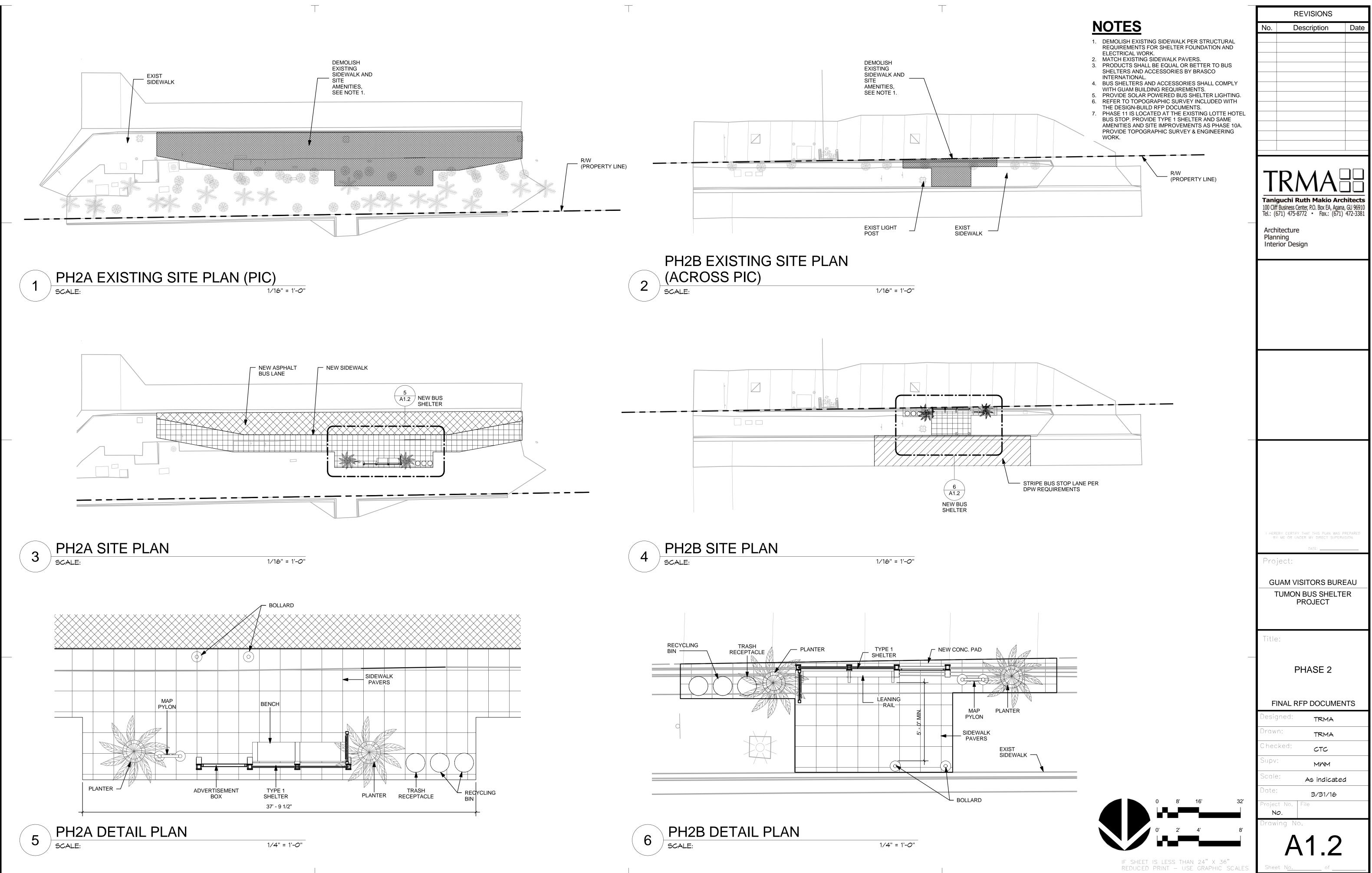
- DEMOLISH EXISTING SIDEWALK PER STRUCTURAL REQUIREMENTS FOR SHELTER FOUNDATION AND ELECTRICAL WORK.
   MATCH EXISTING SIDEWALK PAVERS.
   PRODUCTS SHALL BE EQUAL OR BETTER TO BUS SHELTERS AND ACCESSORIES BY BRASCO INTERNATIONAL.
   BUS SHELTERS AND ACCESSORIES SHALL COMPLY WITH GUAM BUILDING REQUIREMENTS.
   PROVIDE SOLAR POWERED BUS SHELTER LIGHTING.
   REFER TO TOPOGRAPHIC SURVEY INCLUDED WITH THE DESIGN-BUILD RFP DOCUMENTS.
   PHASE 11 IS LOCATED AT THE EXISTING LOTTE HOTEL BUS STOP. PROVIDE TYPE 1 SHELTER AND SAME AMENITIES AND SITE IMPROVEMENTS AS PHASE 10A. PROVIDE TOPOGRAPHIC SURVEY & ENGINEERING WORK.

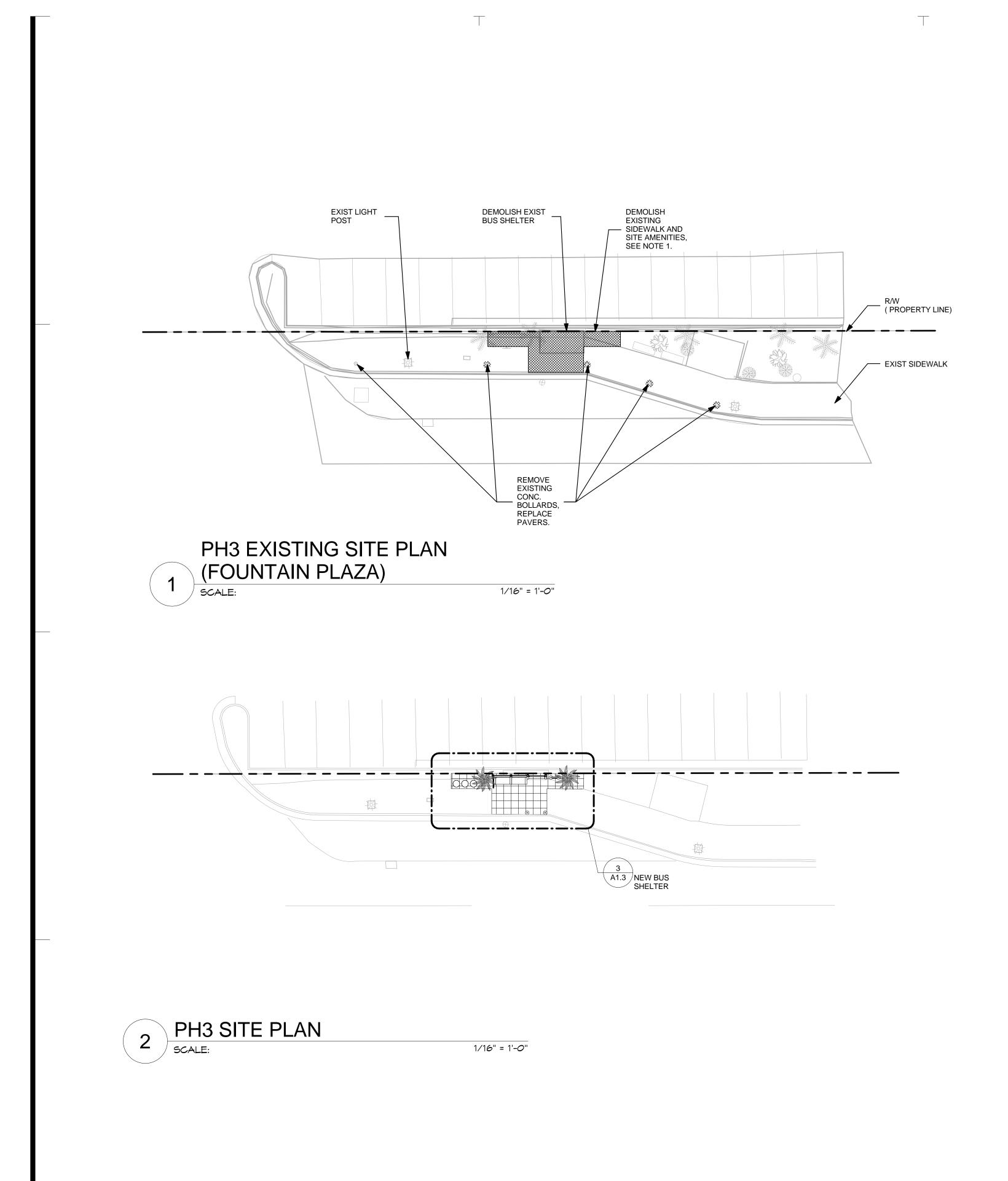


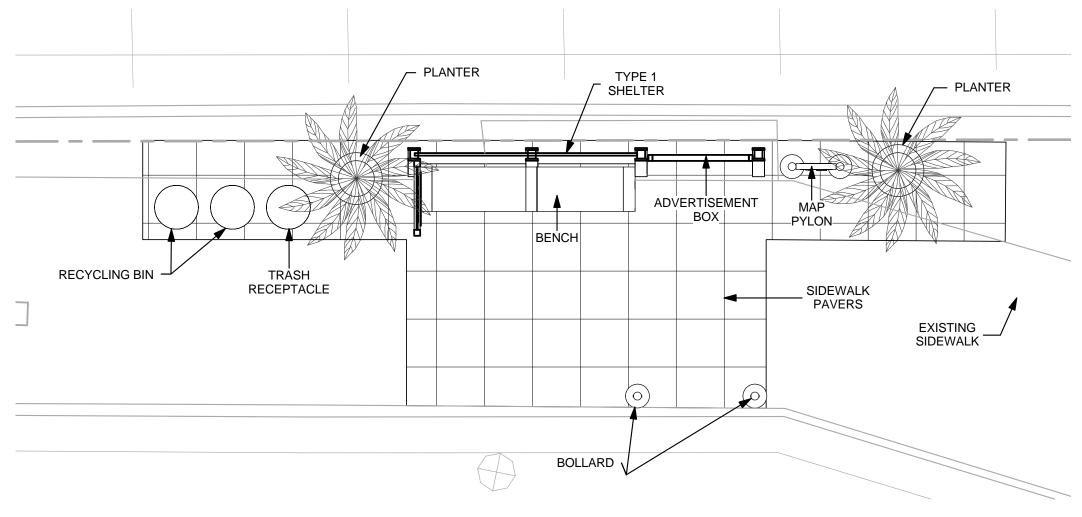
IF SHEET IS LESS THAN 24" X 36" Reduced PRINT – USE GRAPHIC SCALES

Sheet No

	F	REVISION	IS	
No.	D	Descriptio	n	Date
Т	'n		Λ [	
	K	MA	٦Ē	
Tania 100 Cliff		Ruth Mak	io Arcl	hitects
Tel.: (6	671) 475-	Center, P.O. Box 8772 • Fax	(.: (671)	472-3381
	itectur	е		
Inte	ning rior De	sign		
		TY THAT THIS PL		
		DATE:		
Pro	ject:			
GI	JAM V	ISITORS	BURF	AU
	ΓυΜΟΙ	N BUS SH	HELTE	
		PROJEC	ľ	
Title	2:			
	F	PHASE	1	
		RFP DOC		ודפ
Desig				10
Draw		TRN		
Chec		TRN		
Supv		CTC		
Scale		MM		
		As ind	icated	1
Date	: ct No.	<b>3/31</b> File	/16	
N	0.			
Draw	ing N	0.		
	Δ	1	1	
		<b>\ </b> .	I	







 $\top$ 




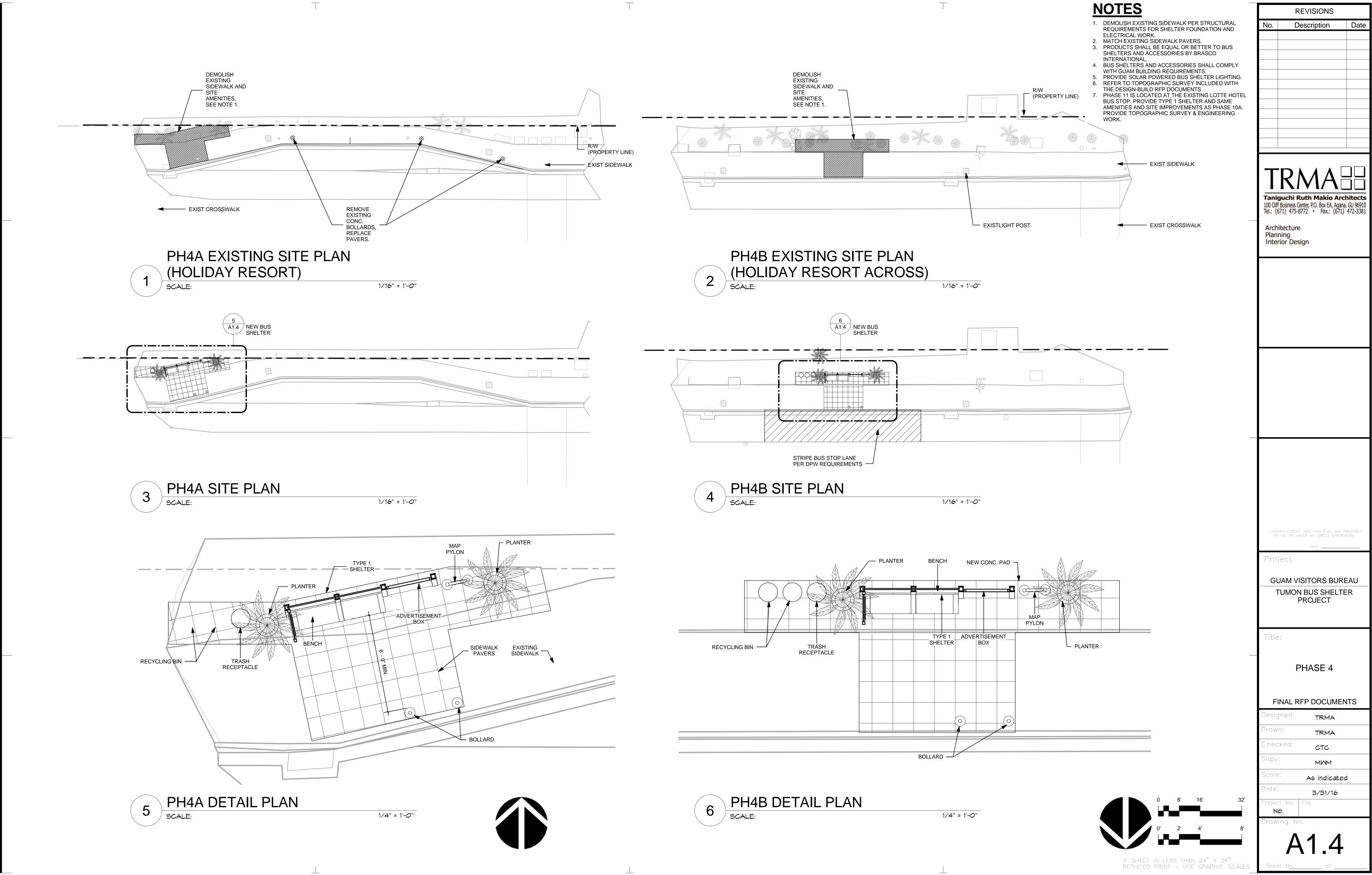
### <u>NOTES</u>

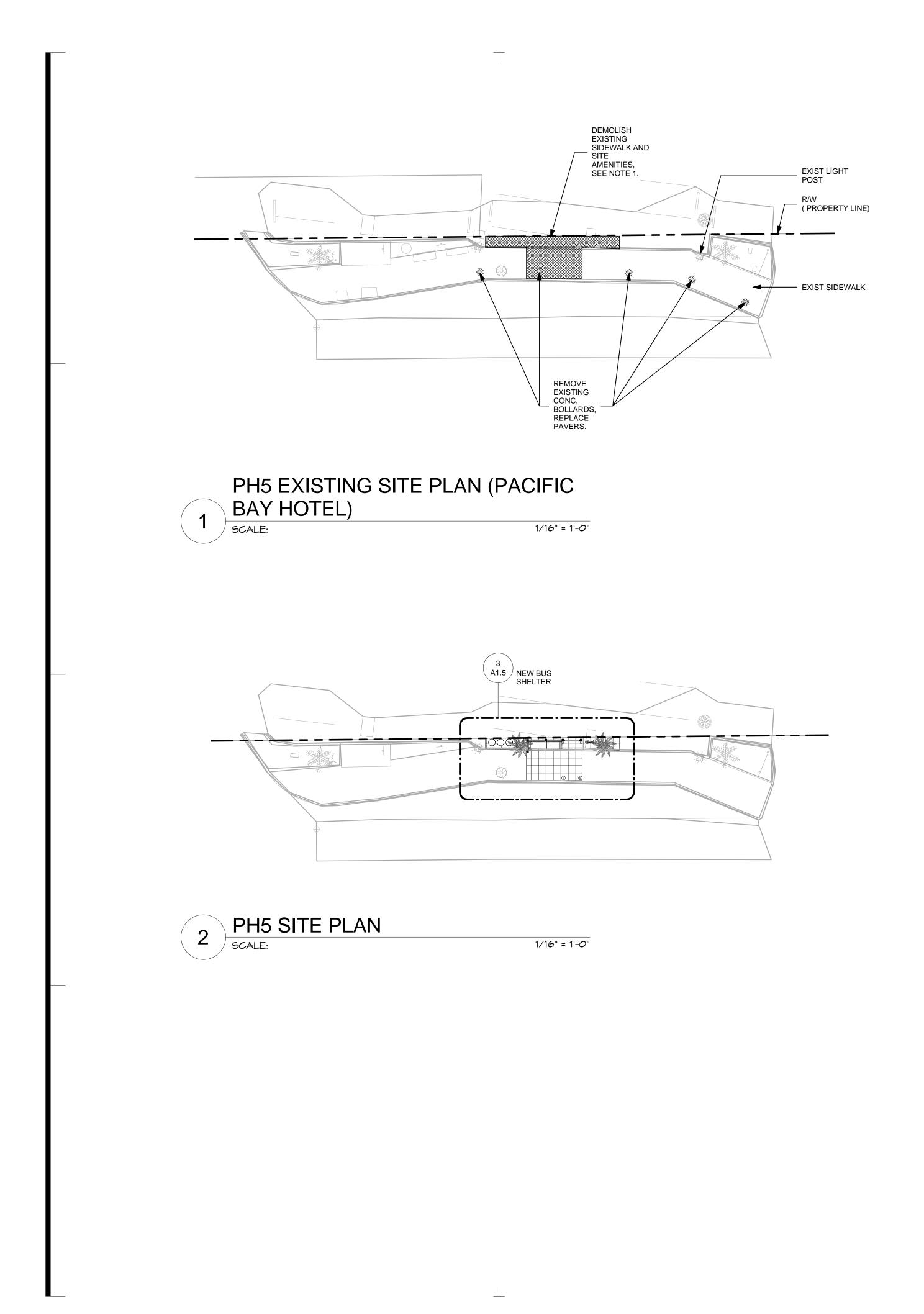
- DEMOLISH EXISTING SIDEWALK PER STRUCTURAL REQUIREMENTS FOR SHELTER FOUNDATION AND ELECTRICAL WORK.
   MATCH EXISTING SIDEWALK PAVERS.
   PRODUCTS SHALL BE EQUAL OR BETTER TO BUS SHELTERS AND ACCESSORIES BY BRASCO INTERNATIONAL.
   BUS SHELTERS AND ACCESSORIES SHALL COMPLY WITH GUAM BUILDING REQUIREMENTS.
   PROVIDE SOLAR POWERED BUS SHELTER LIGHTING.
   REFER TO TOPOGRAPHIC SURVEY INCLUDED WITH THE DESIGN-BUILD RFP DOCUMENTS.
   PHASE 11 IS LOCATED AT THE EXISTING LOTTE HOTEL BUS STOP. PROVIDE TYPE 1 SHELTER AND SAME AMENITIES AND SITE IMPROVEMENTS AS PHASE 10A. PROVIDE TOPOGRAPHIC SURVEY & ENGINEERING WORK.

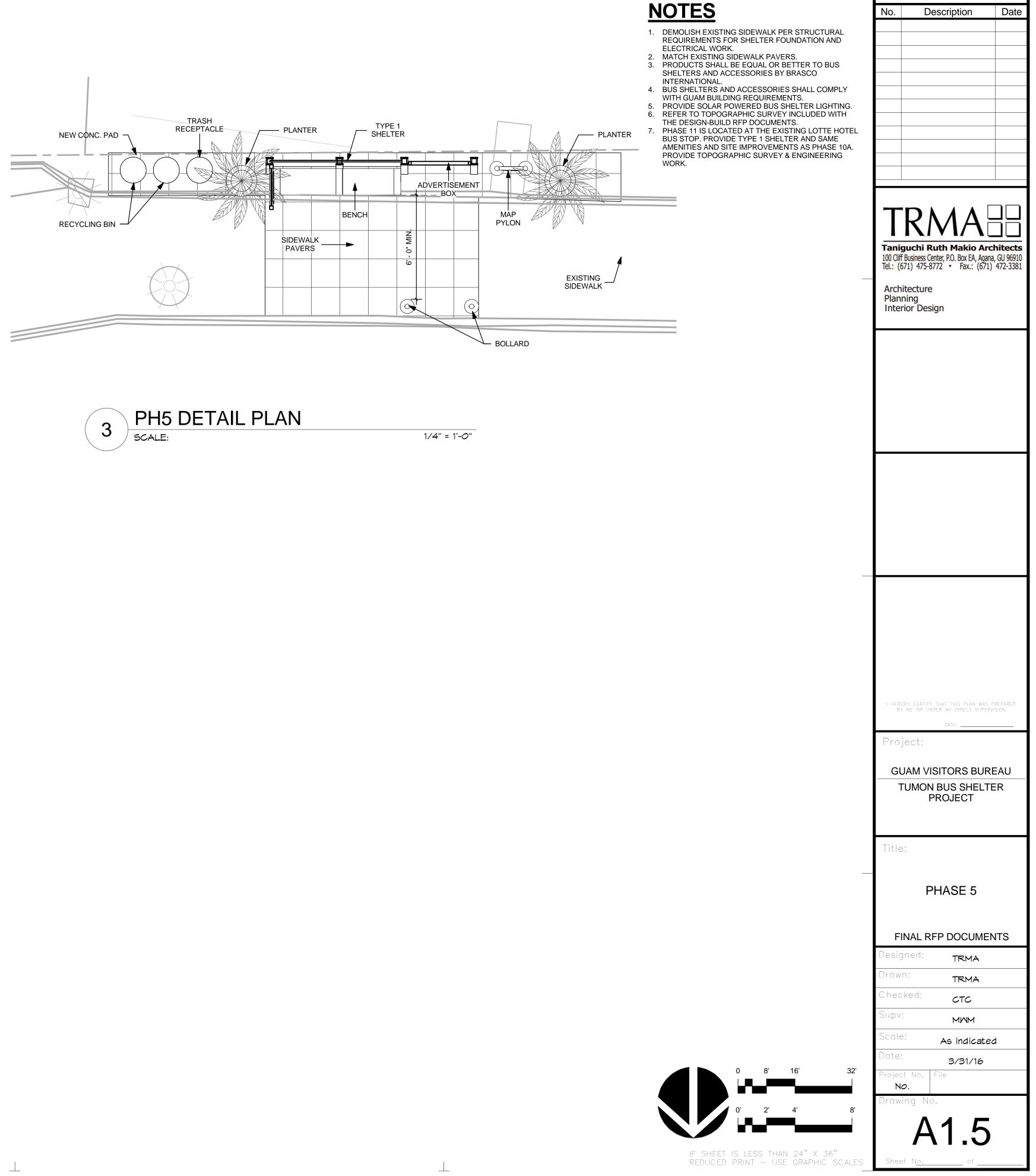
1/4" = 1'-0"

	i hereby certify that this by me or under my dir date: _
	Project:
	GUAM VISITOR TUMON BUS S PROJE
	Title:
	PHASE
	FINAL RFP DO
	Designed: TF
	Drawn: TF
	Checked: CT
	Supv: M
	Scale: As in
	Date: 3/3
	Project No. File <b>No.</b>
	Drawing No.
0' 2' 4' 8'	A1
	Scale: As in Date: 3/ Project No. File NO.






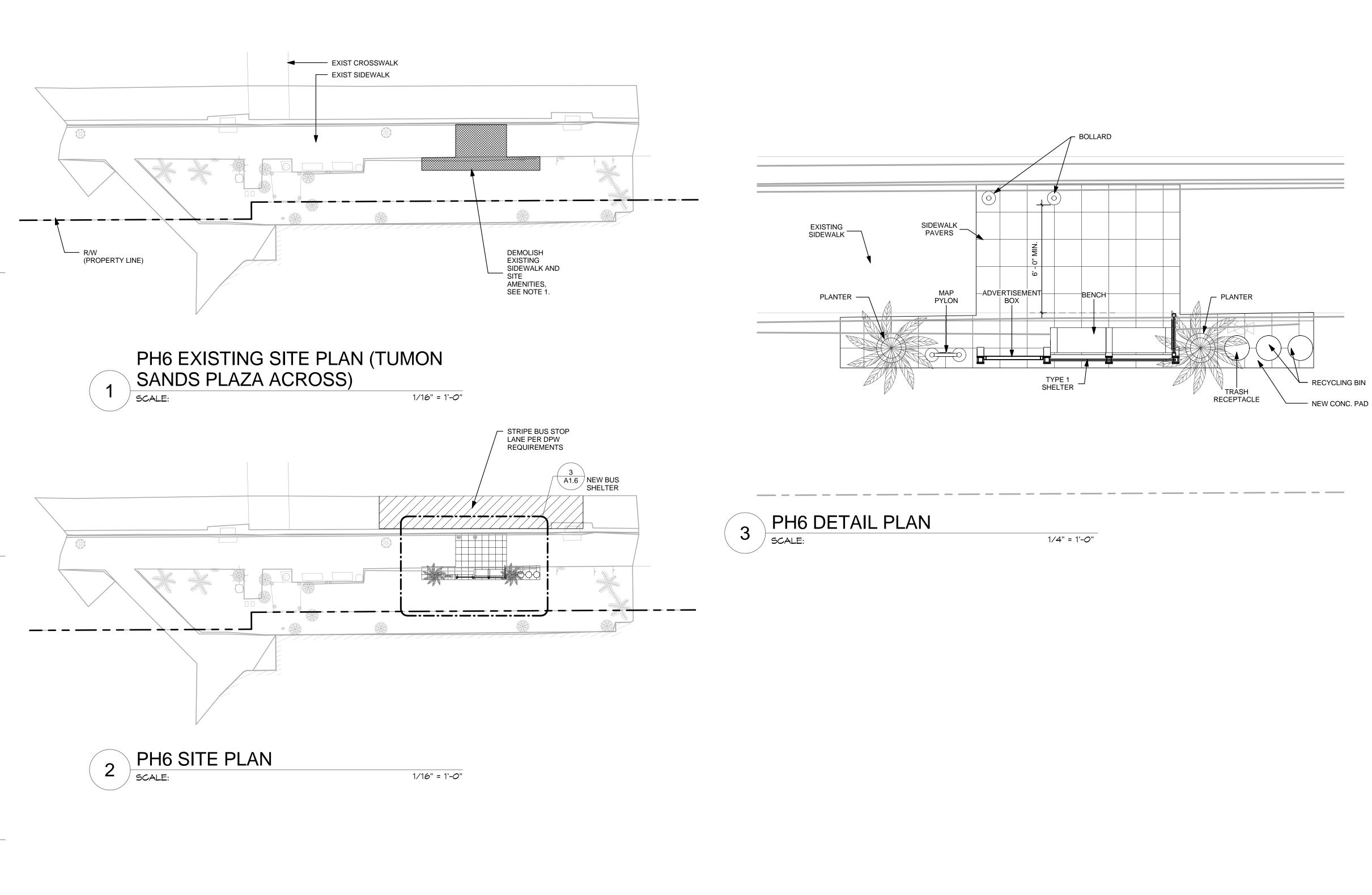




 $\top$ 

REVISIONS





 $\top$ 

# <u>NOTES</u>

- DEMOLISH EXISTING SIDEWALK PER STRUCTURAL REQUIREMENTS FOR SHELTER FOUNDATION AND ELECTRICAL WORK.
   MATCH EXISTING SIDEWALK PAVERS.
   PRODUCTS SHALL BE EQUAL OR BETTER TO BUS SHELTERS AND ACCESSORIES BY BRASCO INTERNATIONAL.
   BUS SHELTERS AND ACCESSORIES SHALL COMPLY WITH GUAM BUILDING REQUIREMENTS.
   PROVIDE SOLAR POWERED BUS SHELTER LIGHTING.
   REFER TO TOPOGRAPHIC SURVEY INCLUDED WITH THE DESIGN-BUILD RFP DOCUMENTS.
   PHASE 11 IS LOCATED AT THE EXISTING LOTTE HOTEL BUS STOP. PROVIDE TYPE 1 SHELTER AND SAME AMENITIES AND SITE IMPROVEMENTS AS PHASE 10A. PROVIDE TOPOGRAPHIC SURVEY & ENGINEERING PROVIDE TOPOGRAPHIC SURVEY & ENGINEERING WORK.

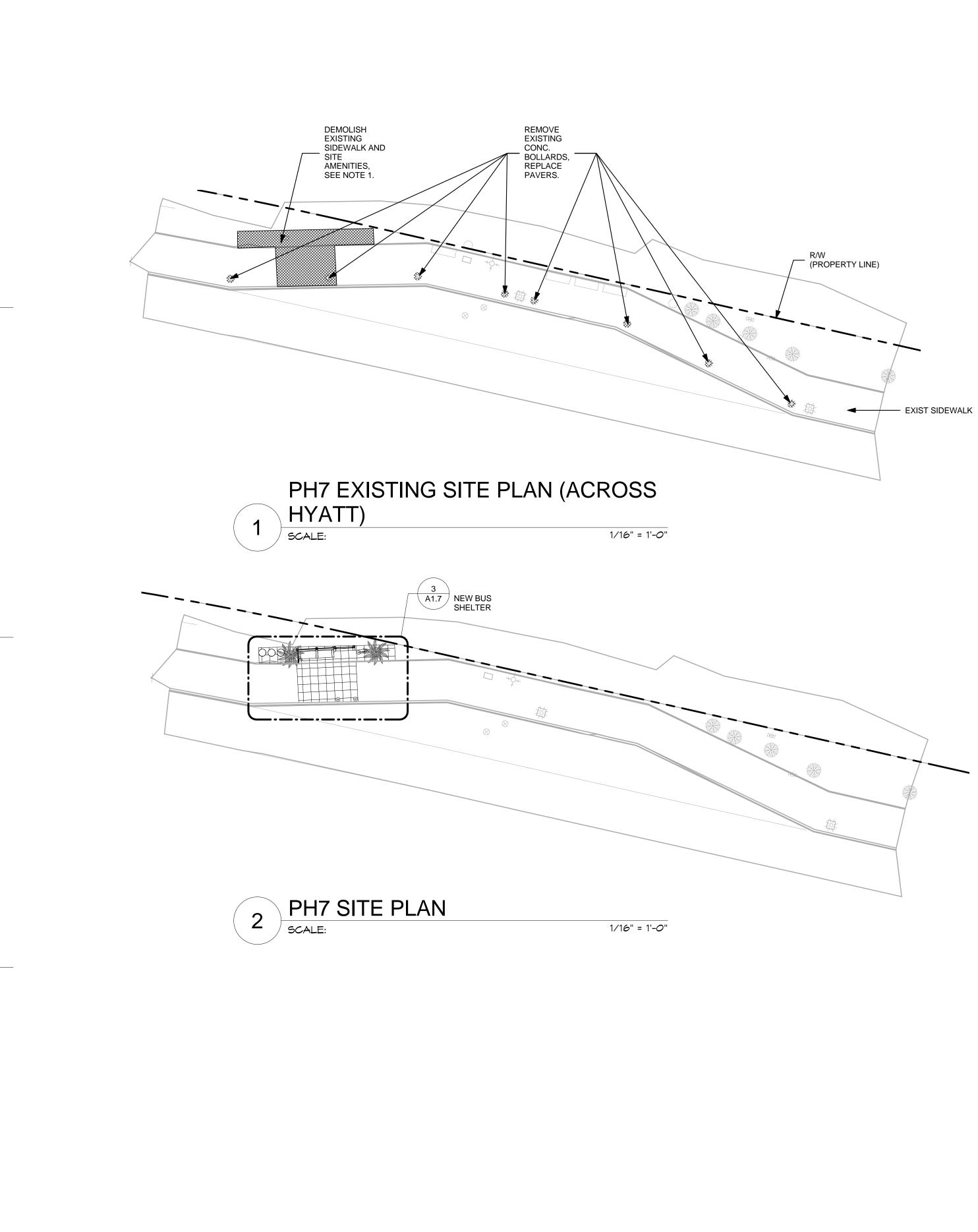
				FI
				Desig
				Drawı
				Chec
				Supv:
				Scale
				Date:
	8'	16'	32'	Projec <b>N</b> a
0'	2'	4'	8'	Drawi

IF SHEET IS LESS THAN 24"X 36" Reduced print – use graphic scales

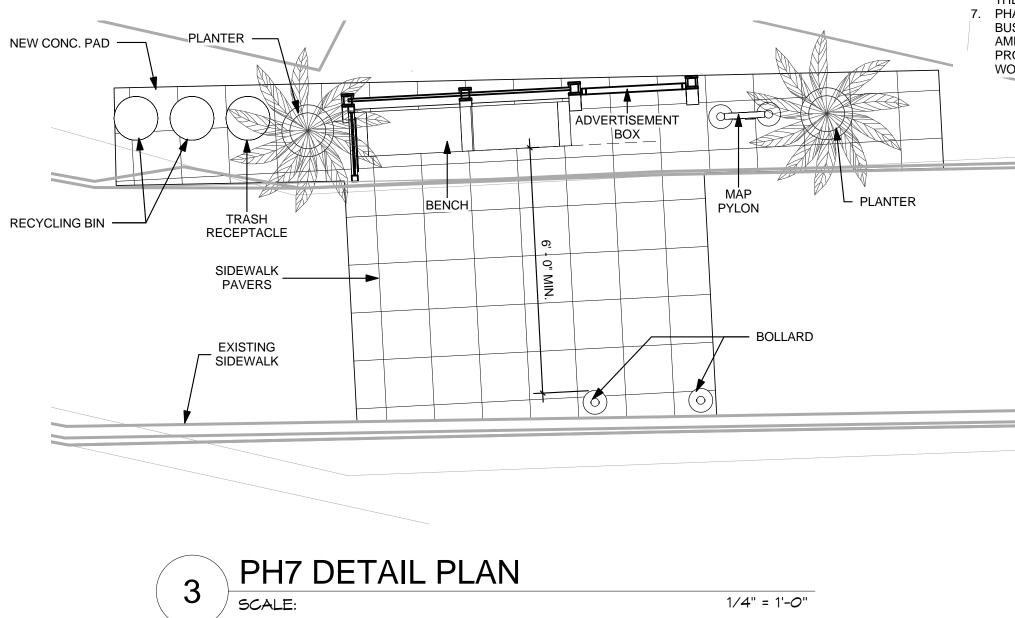
Sheet N

	No.	Description	Date
_			
	Т	RMA	
		guchi Ruth Makio Arcl	hitects
	100 Cliff Tel.: (6	f Business Center, P.O. Box EA, Agana, 571) 475-8772 • Fax.: (671)	GU 96910 472-3381
		itecture	
	Plan Inte	ning rior Design	
		EBY CERTIFY THAT THIS PLAN WAS P Y ME OR UNDER MY DIRECT SUPERVI	
	Pro	ject:	
		JAM VISITORS BURE	
		PROJECT	
	Title	2:	
		PHASE 6	
	F	INAL RFP DOCUMEN	ITS
	Desig		
	Draw	IRMA	
	Chec		
	Supv	<b>I</b> *I <b>F I</b> *I	
	Scale Date:	As indicated	1
		<b>3/31/16</b> et No. File	
		<b>o</b> . ing No.	
		A1.6	

REVISIONS



 $\top$ 



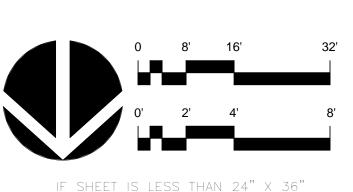
 $\top$ 

 $\top$ 

### <u>NOTES</u>

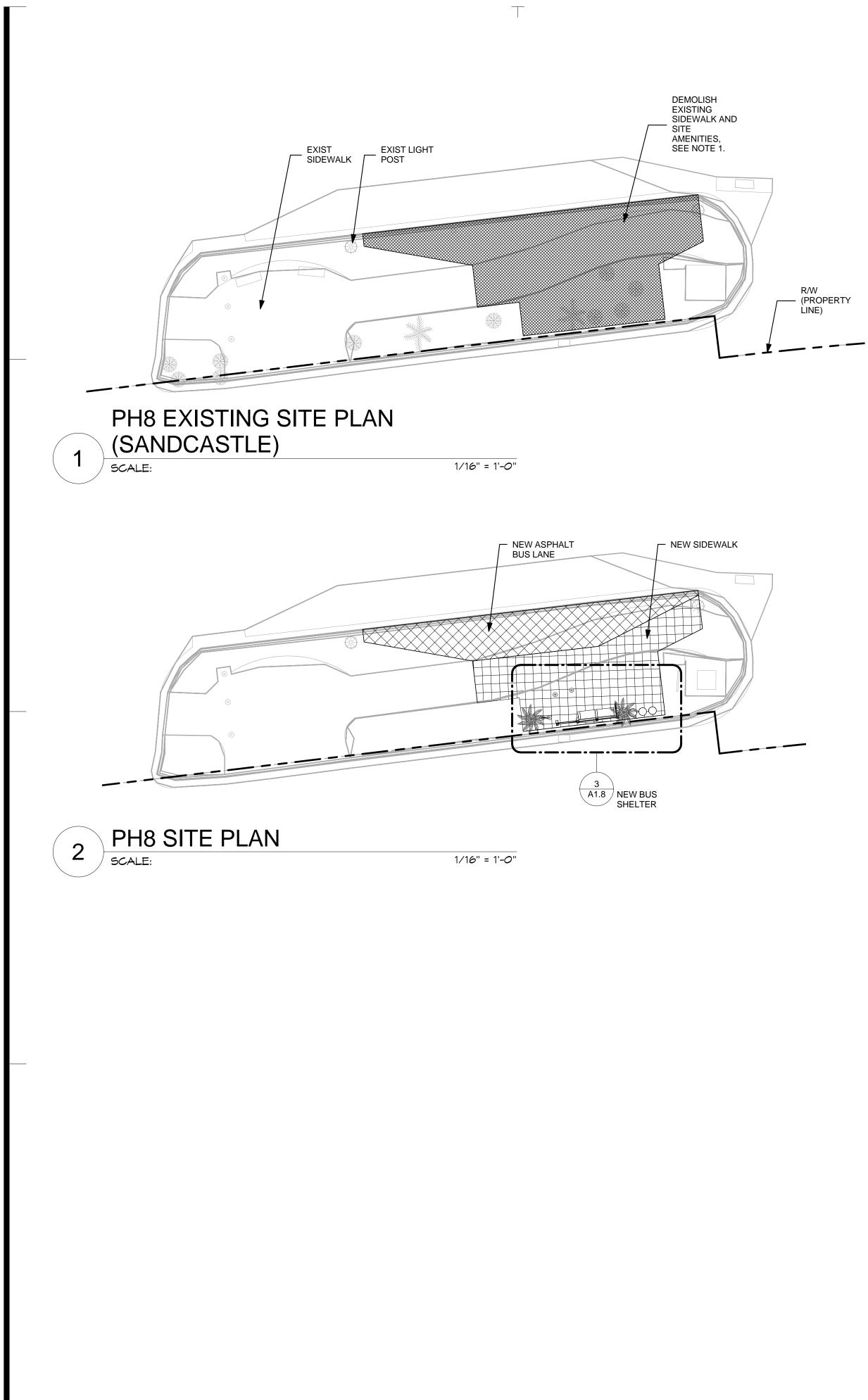
- DEMOLISH EXISTING SIDEWALK PER STRUCTURAL REQUIREMENTS FOR SHELTER FOUNDATION AND ELECTRICAL WORK.
   MATCH EXISTING SIDEWALK PAVERS.
   PRODUCTS SHALL BE EQUAL OR BETTER TO BUS SHELTERS AND ACCESSORIES BY BRASCO INTERNATIONAL.
   BUS SHELTERS AND ACCESSORIES SHALL COMPLY WITH GUAM BUILDING REQUIREMENTS.
   PROVIDE SOLAR POWERED BUS SHELTER LIGHTING.
   REFER TO TOPOGRAPHIC SURVEY INCLUDED WITH THE DESIGN-BUILD RFP DOCUMENTS.
   PHASE 11 IS LOCATED AT THE EXISTING LOTTE HOTEL BUS STOP. PROVIDE TYPE 1 SHELTER AND SAME AMENITIES AND SITE IMPROVEMENTS AS PHASE 10A. PROVIDE TOPOGRAPHIC SURVEY & ENGINEERING WORK.

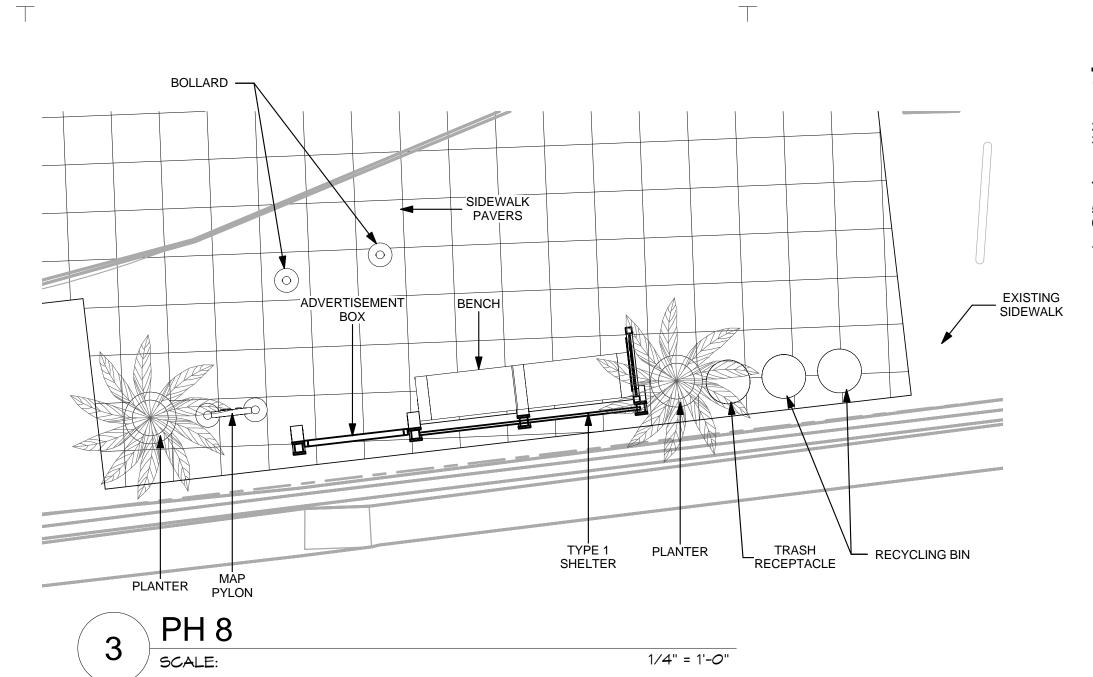
1/4" = 1'-0"



IF SHEET IS LESS THAN 24" X 36" Reduced print – use graphic scales

	F	REVIS	SIONS	
No.	Γ	Descr	iption	Date
Т	R	N/	1Δ-	
100 Clif	f Business	Center, P.	Makio Arcl O. Box EA, Agana Fax.: (671)	GU 96910
	itectur		Tux.: (0/1)	172 5501
Plan	ning rior De			
inte		JIGIT		
			THIS PLAN WAS P ( DIRECT SUPERVI	
			TE:	
Pro	ject:			
CI	ЈАМ М	ISIT	ORS BURE	ΞΑΠ
	ГUMO	N BU	S SHELTE	
			JECT	
Title	- • - •			
	F	PHA	SE 7	
	•	, \		
_		<u>רה -</u>		
		<-Υ [	DOCUMEN	115
Desiç Draw	-		TRMA	
Chec			TRMA	
			CTC	
Supv			MMM	
Scale		As	indicated	1
Date		:	3/31/16	
-	et No. <b>0.</b>	File		
Draw	ing N	Ο.		
	Λ	1	7	
Shee	et No.		of	



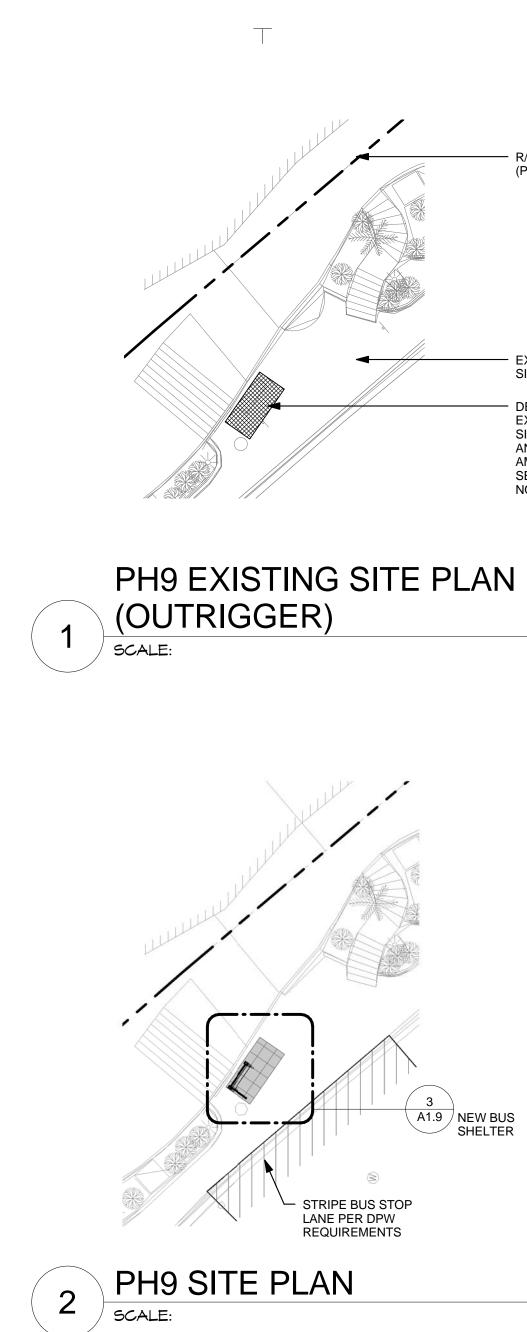


### <u>NOTES</u>

- DEMOLISH EXISTING SIDEWALK PER STRUCTURAL REQUIREMENTS FOR SHELTER FOUNDATION AND ELECTRICAL WORK.
   MATCH EXISTING SIDEWALK PAVERS.
   PRODUCTS SHALL BE EQUAL OR BETTER TO BUS SHELTERS AND ACCESSORIES BY BRASCO INTERNATIONAL.
   BUS SHELTERS AND ACCESSORIES SHALL COMPLY WITH GUAM BUILDING REQUIREMENTS.
   PROVIDE SOLAR POWERED BUS SHELTER LIGHTING.
   REFER TO TOPOGRAPHIC SURVEY INCLUDED WITH THE DESIGN-BUILD RFP DOCUMENTS.
   PHASE 11 IS LOCATED AT THE EXISTING LOTTE HOTEL BUS STOP. PROVIDE TYPE 1 SHELTER AND SAME AMENITIES AND SITE IMPROVEMENTS AS PHASE 10A. PROVIDE TOPOGRAPHIC SURVEY & ENGINEERING WORK.

	No.	Description	Date
ΞL			
	Т		
		RMA	
	Tanie 100 Cliff	guchi Ruth Makio Arc f Business Center, P.O. Box EA, Agana 571) 475-8772 • Fax.: (671)	hitects , GU 96910
	(25) 10)		472-3381
	Plan	itecture ning rior Design	
	mee	nor Design	
		EBY CERTIFY THAT THIS PLAN WAS F Y ME OR UNDER MY DIRECT SUPERV	
	Pro	<sub>DATE:</sub>	
		JAM VISITORS BURI	
		PROJECT	
	Title	2.	
		PHASE 8	
	F	INAL RFP DOCUMEN	NTS
	Desig		
	Draw	n: TRMA	
	Chec	cked: CTC	
	Supv	MMM	
	Scale	As marcaled	4
	Date:	3/31/16	
		o. File	
	Draw	ing No.	
		A1.8	
ES	Shee	et No of	

REVISIONS



 $\bot$ 

R/W (PROPERTY LINE)

EXISTING SIDEWALK DEMOLISH EXISTING SIDEWALK AND SITE AMENITIES, SEE NOTE 1.

1/16" = 1'-0"

\_ SIDEWALK PAVERS TYPE 2 SHELTER EXISTING 

 $\top$ 



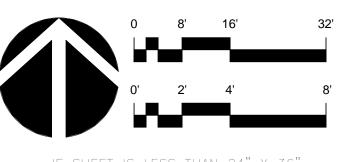
1/16" = 1'-0"



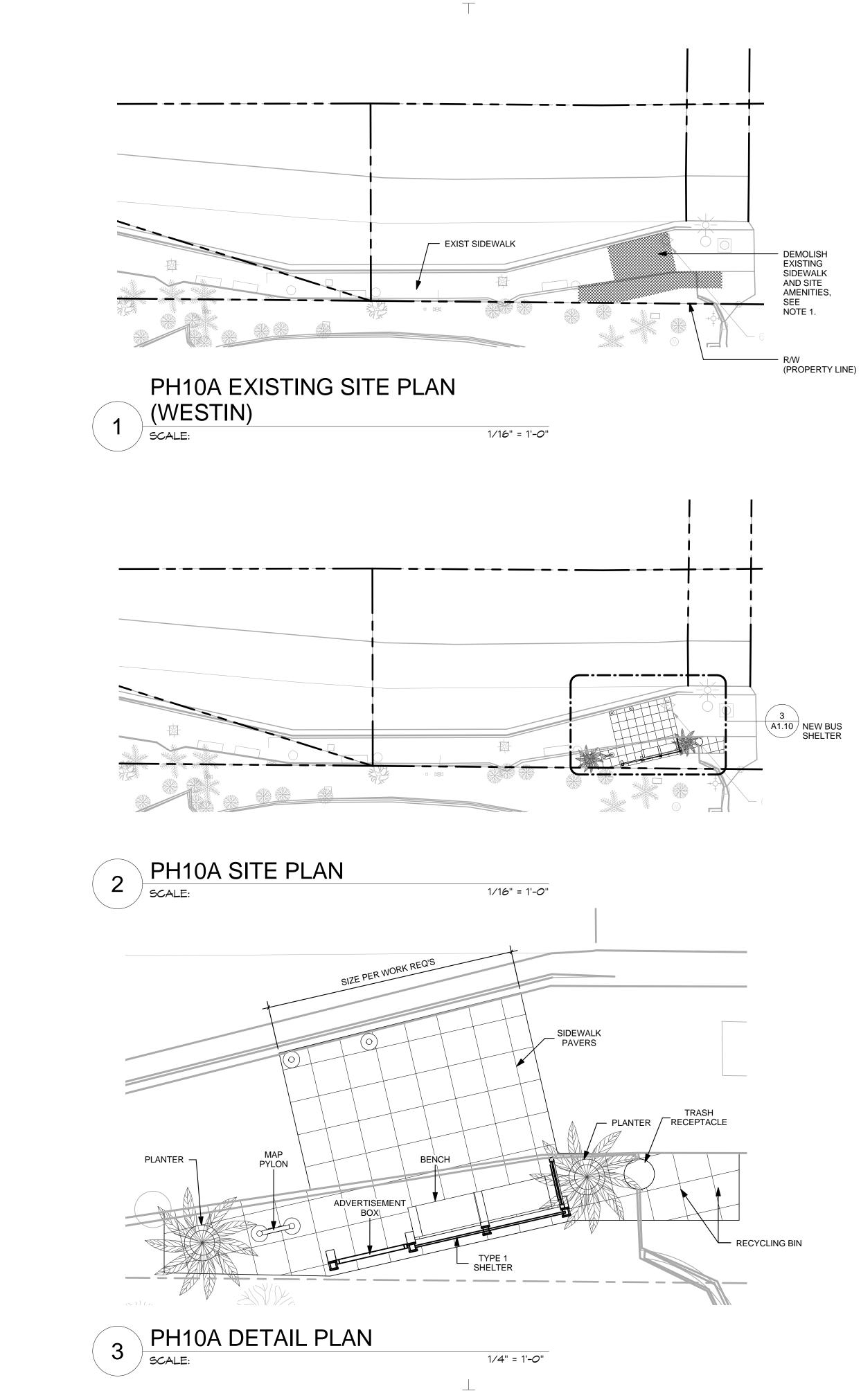
1/4" = 1'-0"

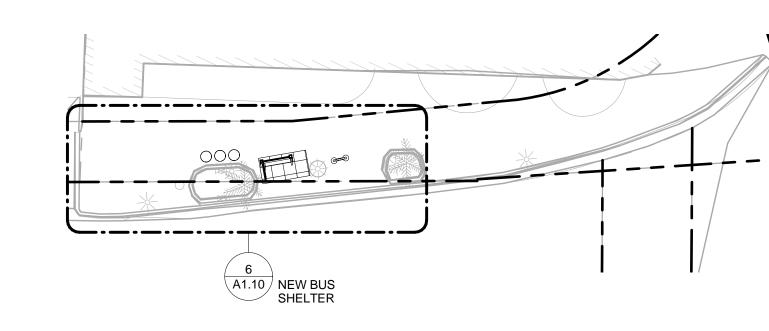
- DEMOLISH EXISTING SIDEWALK PER STRUCTURAL REQUIREMENTS FOR SHELTER FOUNDATION AND ELECTRICAL WORK.
   MATCH EXISTING SIDEWALK PAVERS.
   PRODUCTS SHALL BE EQUAL OR BETTER TO BUS SHELTERS AND ACCESSORIES BY BRASCO INTERNATIONAL.
   BUS SHELTERS AND ACCESSORIES SHALL COMPLY WITH GUAM BUILDING REQUIREMENTS.
   PROVIDE SOLAR POWERED BUS SHELTER LIGHTING.
   REFER TO TOPOGRAPHIC SURVEY INCLUDED WITH THE DESIGN-BUILD RFP DOCUMENTS.
   PHASE 11 IS LOCATED AT THE EXISTING LOTTE HOTEL BUS STOP. PROVIDE TYPE 1 SHELTER AND SAME AMENITIES AND SITE IMPROVEMENTS AS PHASE 10A. PROVIDE TOPOGRAPHIC SURVEY & ENGINEERING WORK.

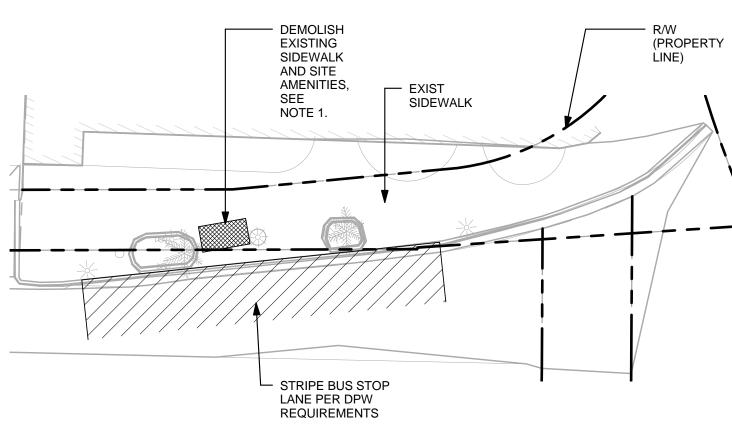
			SIONS	
	No.	Descri	ption	Date
				1
	Т	RN	1 ^ [	
	100 Cliff	Business Center, P.( 71) 475-8772	D. Box EA, Agana,	GU 96910
	(2) 1014 - 31		rax.: (0/1)	1/2-2201
	Plan	itecture ning rior Design		
	inte	.e. Design		
		BY CERTIFY THAT T ME OR UNDER MY		
	L L	DA		
Í	Pro	ect:		
	Gl	JAM VISITO		AU
	٦	UMON BU		R
	L			
	Title	•		
		<b>-</b>		
		PHA	SE 9	
		NAL RFP D	OCUMEN	ITS
	Desig		TRMA	
	Draw		TRMA	
	Chec		CTC	
	Supv		MMM	
	Scale Date:	A9	indicated	1
		t No. File	3/31/16	
	N	0.		
	Draw	ing No.		
		A1	.9	
	Shee	t N <u>o</u> .	of	
ø				



IF SHEET IS LESS THAN 24" X 36" REDUCED PRINT – USE GRAPHIC SCALES

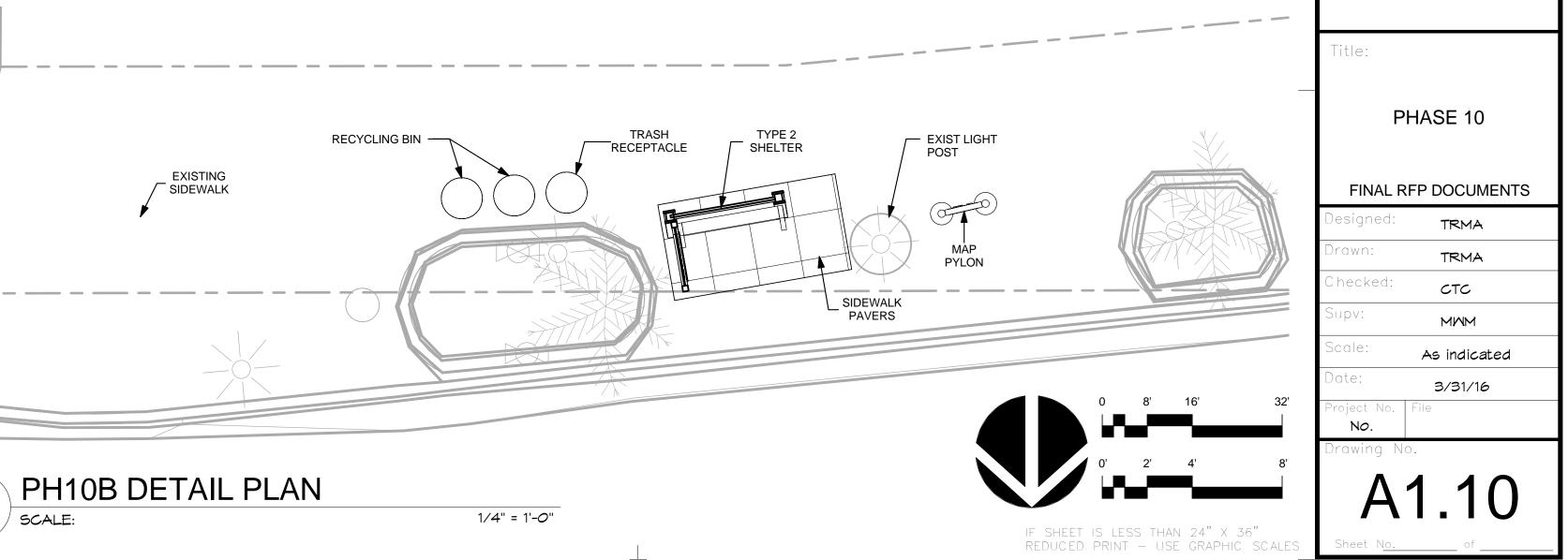






PH10B EXISTING SITE PLAN (PACIFIC PLACE) SCALE: 4

5 PH10B SITE PLAN SCALE:



 $6 ) \frac{\Gamma \Pi I}{\text{SCALE:}}$ 

# <u>NOTES</u>

1/16" = 1'-0"

1/16" = 1'-0"

REVISIONS

Description

TRM

Architecture Planning Interior Design

 Taniguchi Ruth Makio Architects

 100 Cliff Business Center, P.O. Box EA, Agana, GU 96910

 Tel.:
 (671)

 475-8772
 Fax.:

 671)

I HEREBY CERTIFY THAT THIS PLAN WAS PREPAR BY ME OR UNDER MY DIRECT SUPERVISION

GUAM VISITORS BUREAU

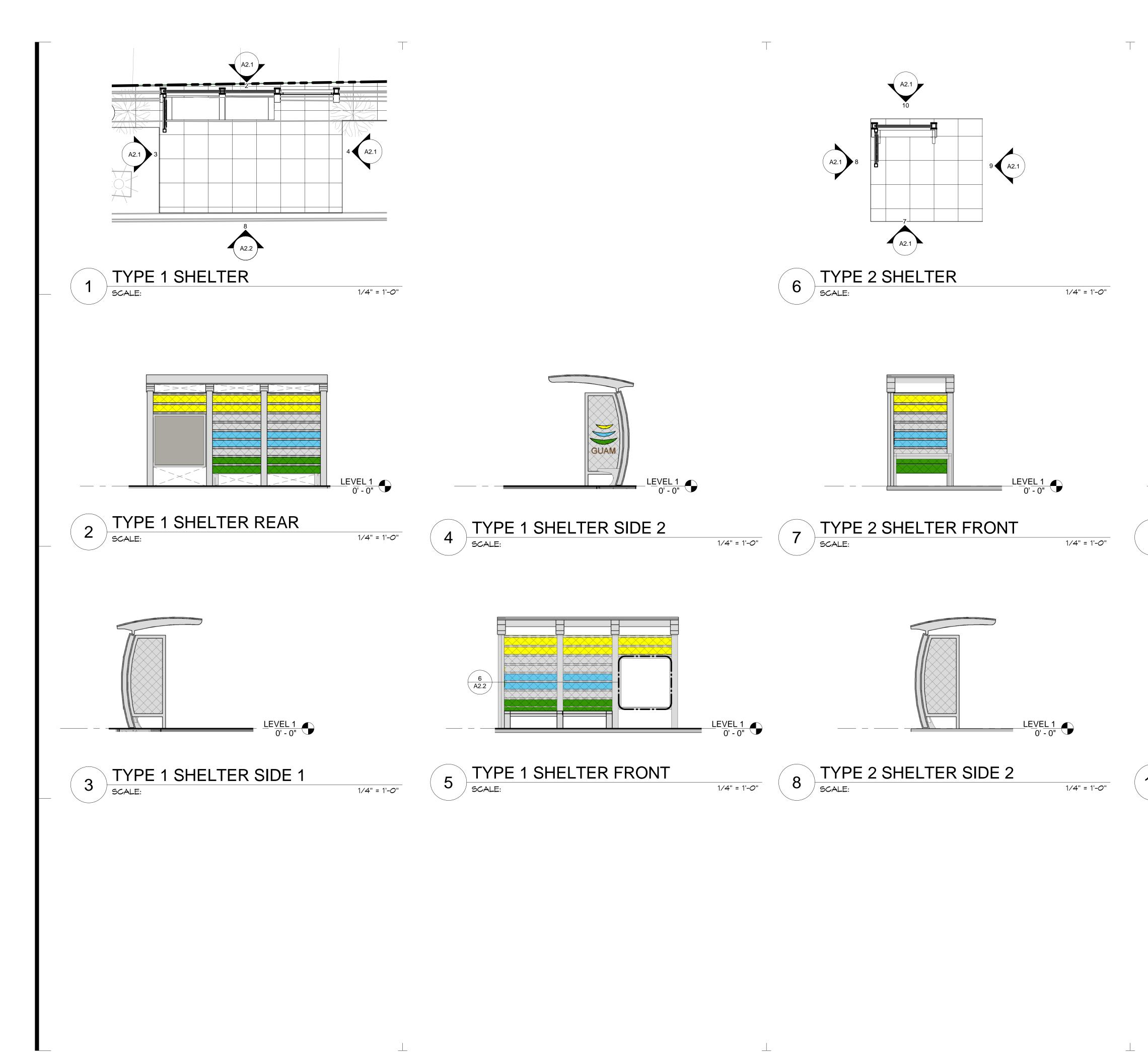
TUMON BUS SHELTER PROJECT

Project:

No.

Date

- DEMOLISH EXISTING SIDEWALK PER STRUCTURAL REQUIREMENTS FOR SHELTER FOUNDATION AND ELECTRICAL WORK.
   MATCH EXISTING SIDEWALK PAVERS.
   PRODUCTS SHALL BE EQUAL OR BETTER TO BUS SHELTERS AND ACCESSORIES BY BRASCO INTERNATIONAL INTERNATIONAL.
- BUS SHELTERS AND ACCESSORIES SHALL COMPLY WITH GUAM BUILDING REQUIREMENTS.
   PROVIDE SOLAR POWERED BUS SHELTER LIGHTING.
   REFER TO TOPOGRAPHIC SURVEY INCLUDED WITH THE DEPONDENCE DE DOCUMENTO
- THE DESIGN-BUILD RFP DOCUMENTS.
   PHASE 11 IS LOCATED AT THE EXISTING LOTTE HOTEL BUS STOP. PROVIDE TYPE 1 SHELTER AND SAME AMENITIES AND SITE IMPROVEMENTS AS PHASE 10A. PROVIDE TOPOGRAPHIC SURVEY & ENGINEERING WORK.



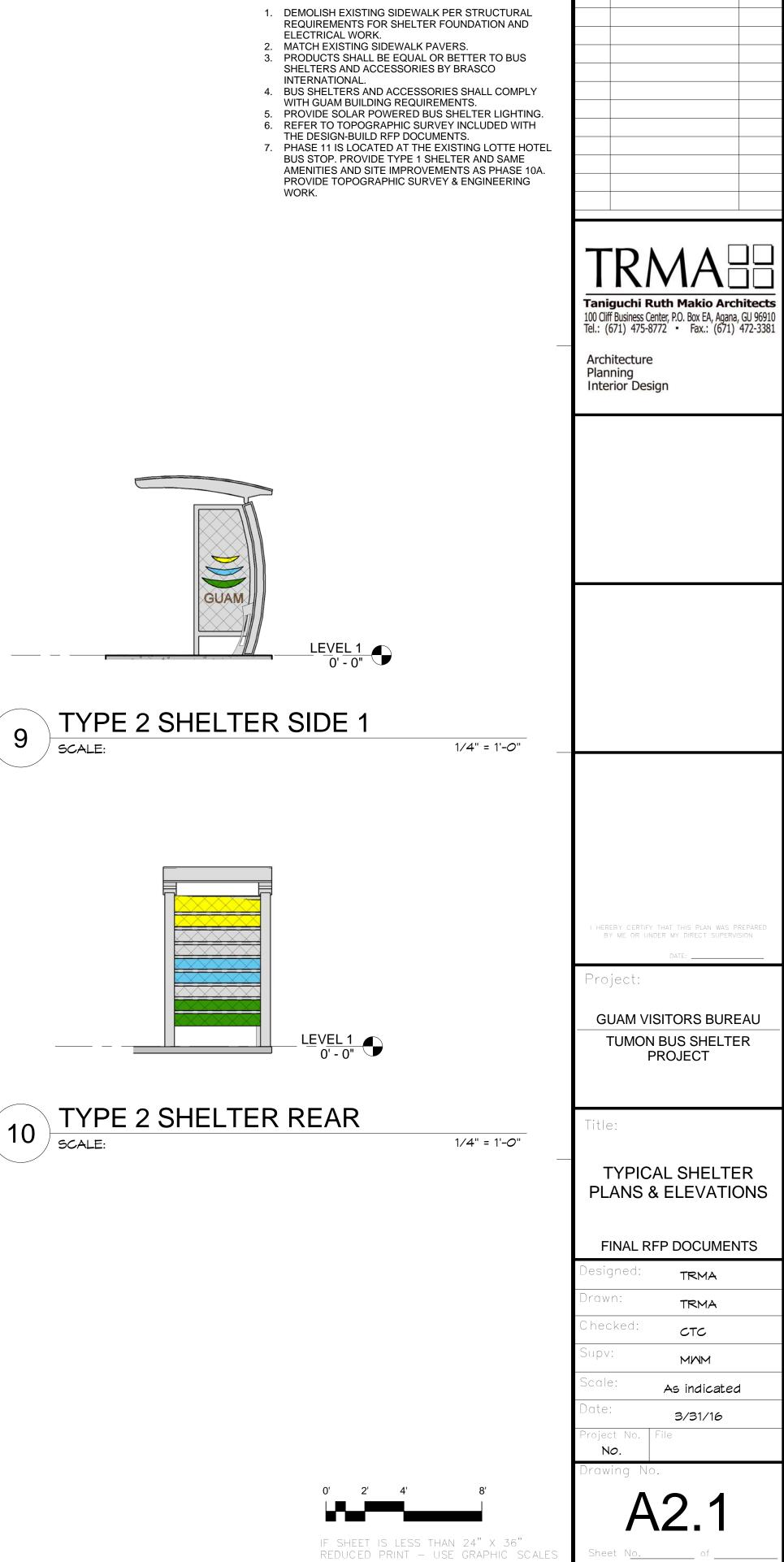
<b>NOTES</b>	

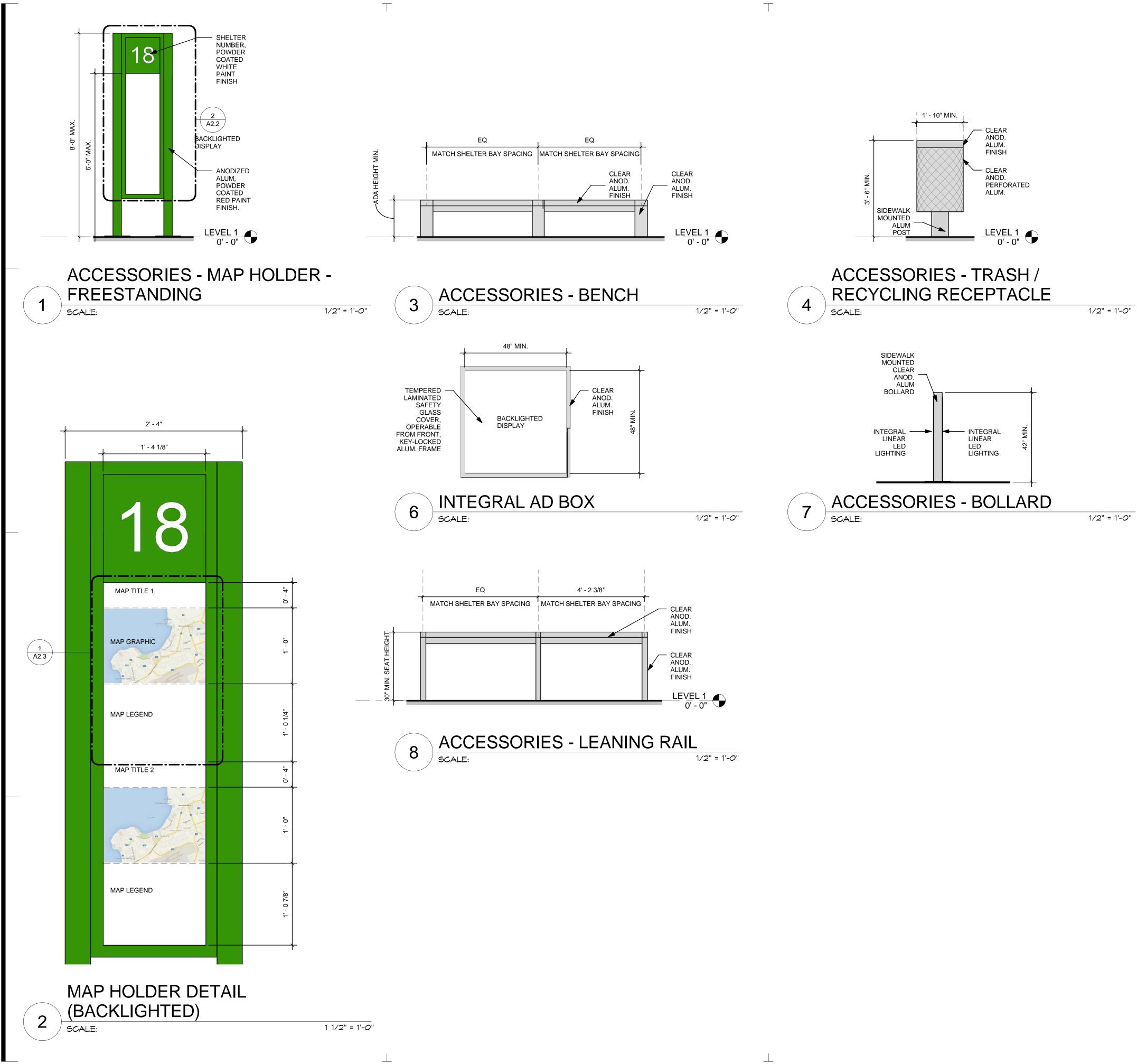
REVISIONS

Description

No.

Date





	REVISIONS	
<u>NOTES</u>	No. Description	Date
1. DEMOLISH EXISTING SIDEWALK PER STRUCTURAL		
REQUIREMENTS FOR SHELTER FOUNDATION AND ELECTRICAL WORK. 2. MATCH EXISTING SIDEWALK PAVERS.		
3. PRODUCTS SHALL BE EQUAL OR BETTER TO BUS SHELTERS AND ACCESSORIES BY BRASCO		
INTERNATIONAL. 4. BUS SHELTERS AND ACCESSORIES SHALL COMPLY WITH GUAM BUILDING REQUIREMENTS.		
<ol> <li>PROVIDE SOLAR POWERED BUS SHELTER LIGHTING.</li> <li>REFER TO TOPOGRAPHIC SURVEY INCLUDED WITH</li> </ol>		
THE DESIGN-BUILD RFP DOCUMENTS. 7. PHASE 11 IS LOCATED AT THE EXISTING LOTTE HOTEL BUS STOP. PROVIDE TYPE 1 SHELTER AND SAME		
AMENITIES AND SITE IMPROVEMENTS AS PHASE 10A. PROVIDE TOPOGRAPHIC SURVEY & ENGINEERING		
1 2' - 2" MAX.		
SIDEWALK MOUNTED STAINLESS —		_,
STAINLESS - L Z Z Z Z Z Z Z Z Z Z Z Z Z Z Z Z Z Z		
	Taniguchi Ruth Makio Ard	
	100 Cliff Business Center, P.O. Box EA, Agan Tel.: (671) 475-8772 Fax.: (671)	a, GU 96910 472-3381
ACCESSORIES - CYLINDER	Architecture	
	Planning Interior Design	
5 SCALE: 1/2" = 1'-0"		
	I HEREBY CERTIFY THAT THIS PLAN WAS BY ME OR UNDER MY DIRECT SUPER	
	DATE:	
	Project:	
	GUAM VISITORS BUR	EAU
	TUMON BUS SHELT	
	PROJECT	
	Title:	
	SHELTER ACCESSORIES	6
	FINAL RFP DOCUME	NTS
	Designed: TRMA	
	Drawn: TRMA	
	Checked: CTC	
	Supv: MMM	
	Scale: As indicate	d
	Date: 3/31/16	
	Project No. File <b>NO.</b>	
	Drawing No.	
	A2.2	
IF SHEET IS LESS THAN 24" X 36"		
REDUCED PRINT - USE GRAPHIC SCALES	Sheet N <u>o.</u> of	



MAP DETAIL SCALE:

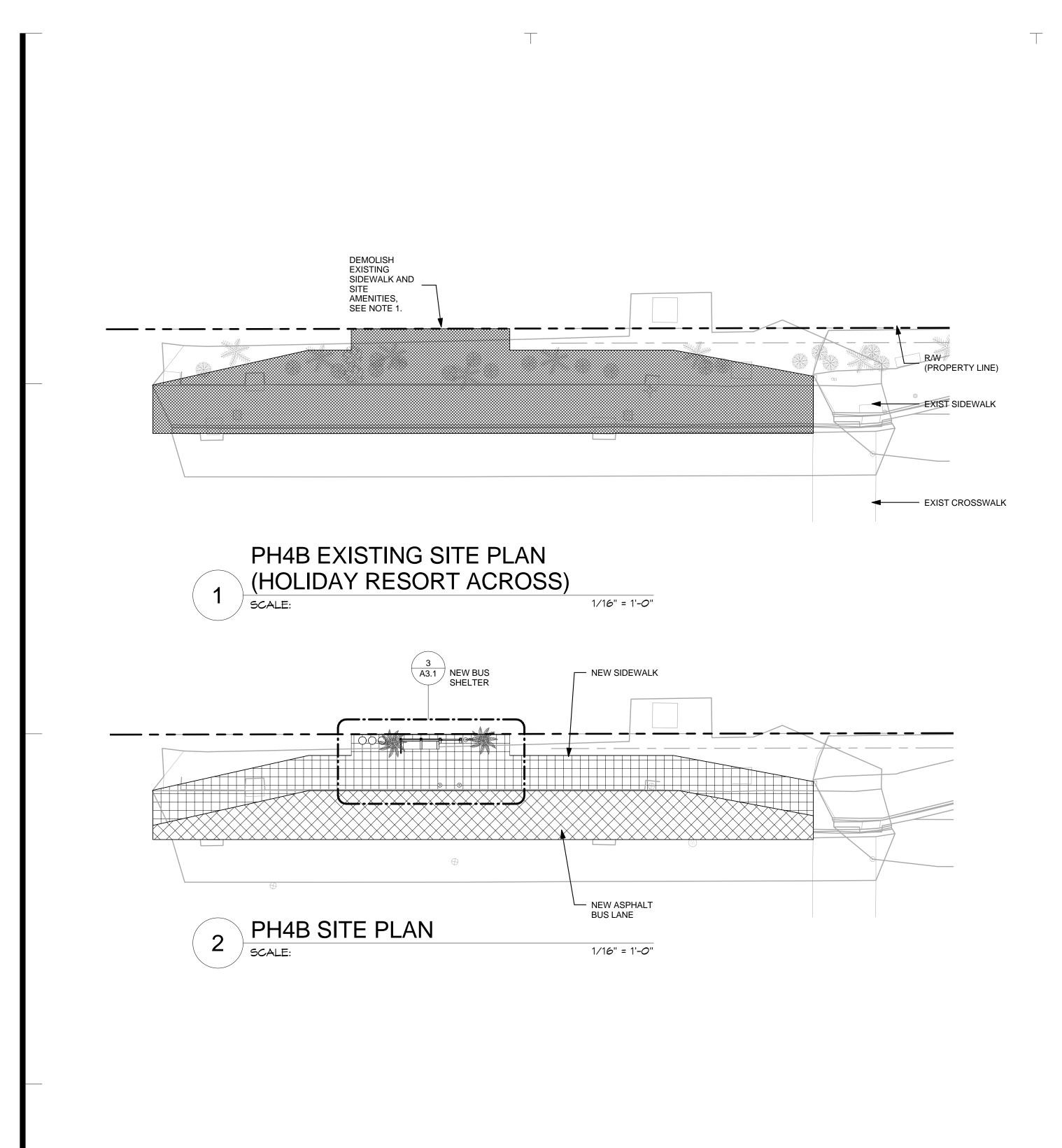
6" = 1'-0"

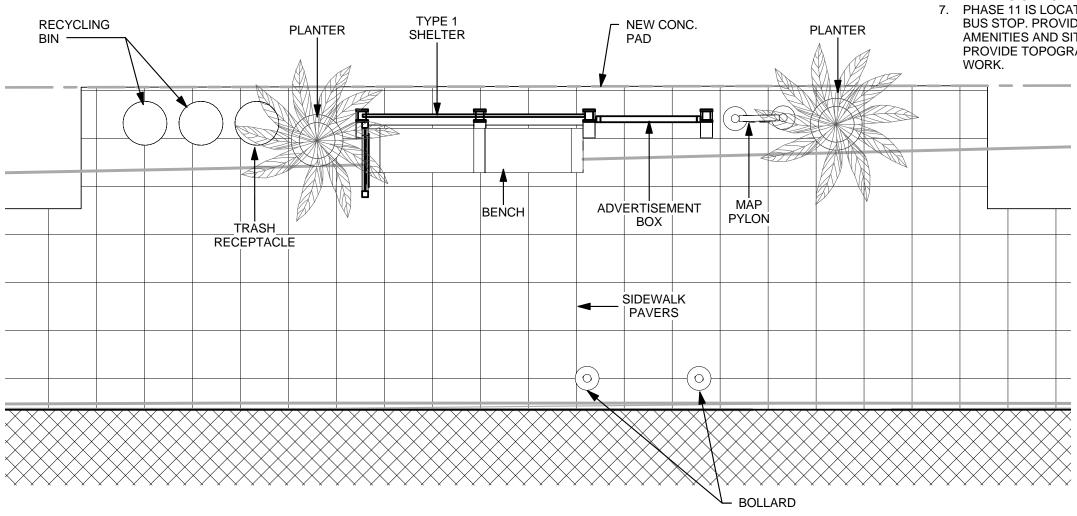
 $\top$ 

# **NOTES**

- 1. DEMOLISH EXISTING SIDEWALK PER STRUCTURAL REQUIREMENTS FOR SHELTER FOUNDATION AND ELECTRICAL WORK.
- MATCH EXISTING SIDEWALK PAVERS.
   PRODUCTS SHALL BE EQUAL OR BETTER TO BUS SHELTERS AND ACCESSORIES BY BRASCO INTERNATIONAL.
- 4. BUS SHELTERS AND ACCESSORIES SHALL COMPLY WITH GUAM BUILDING REQUIREMENTS.
- 5. PROVIDE SOLAR POWERED BUS SHELTER LIGHTING. 6. REFER TO TOPOGRAPHIC SURVEY INCLUDED WITH THE DESIGN-BUILD RFP DOCUMENTS.
- 7. PHASE 11 IS LOCATED AT THE EXISTING LOTTE HOTEL BUS STOP. PROVIDE TYPE 1 SHELTER AND SAME AMENITIES AND SITE IMPROVEMENTS AS PHASE 10A. PROVIDE TOPOGRAPHIC SURVEY & ENGINEERING WORK.

	RI	EVISIONS	
No.	De	escription	Date
Т	R/	Δ Δ	
		uth Makio Arc	
		nter, P.O. Box EA, Agana 772 • Fax.: (671)	
Arch	itecture		
Plan	ning rior Desi	gn	
		THAT THIS PLAN WAS P	
		DATE:	
Pro	ject:		
Gl	JAM VI	SITORS BURE	EAU
	TUMON	BUS SHELTE	
	Р		
Title	2:		
	MISCE	ELLANEOU	S
		ETAILS	
<b>F</b> Desig			115
Draw		TRMA	
Chec		TRMA CTC	
Supv		MMM	
Scale		As indicated	;
Date	•	3/31/16	
-	ot No. <b>0.</b>	File	
	ing No		
	Δ	22	
Shee	et N <u>o.</u>	of	





 $\top$ 



# <u>NOTES</u>

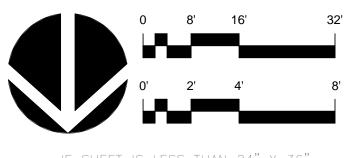
- DEMOLISH EXISTING SIDEWALK PER STRUCTURAL REQUIREMENTS FOR SHELTER FOUNDATION AND ELECTRICAL WORK.
   MATCH EXISTING SIDEWALK PAVERS.
   PRODUCTS SHALL BE EQUAL OR BETTER TO BUS SHELTERS AND ACCESSORIES BY BRASCO INTERNATIONAL.
   BUS SHELTERS AND ACCESSORIES SHALL COMPLY WITH GUAM BUILDING REQUIREMENTS.
   PROVIDE SOLAR POWERED BUS SHELTER LIGHTING REFER TO TOPOGRAPHIC SURVEY INCLUDED WITH
- REFER TO TOPOGRAPHIC SURVEY INCLUDED WITH THE DESIGN-BUILD RFP DOCUMENTS.
   PHASE 11 IS LOCATED AT THE EXISTING LOTTE HC
- BUS STOP. PROVIDE TYPE 1 SHELTER AND SAME AMENITIES AND SITE IMPROVEMENTS AS PHASE 10 PROVIDE TOPOGRAPHIC SURVEY & ENGINEERING WORK.

1/4" = 1'-0"

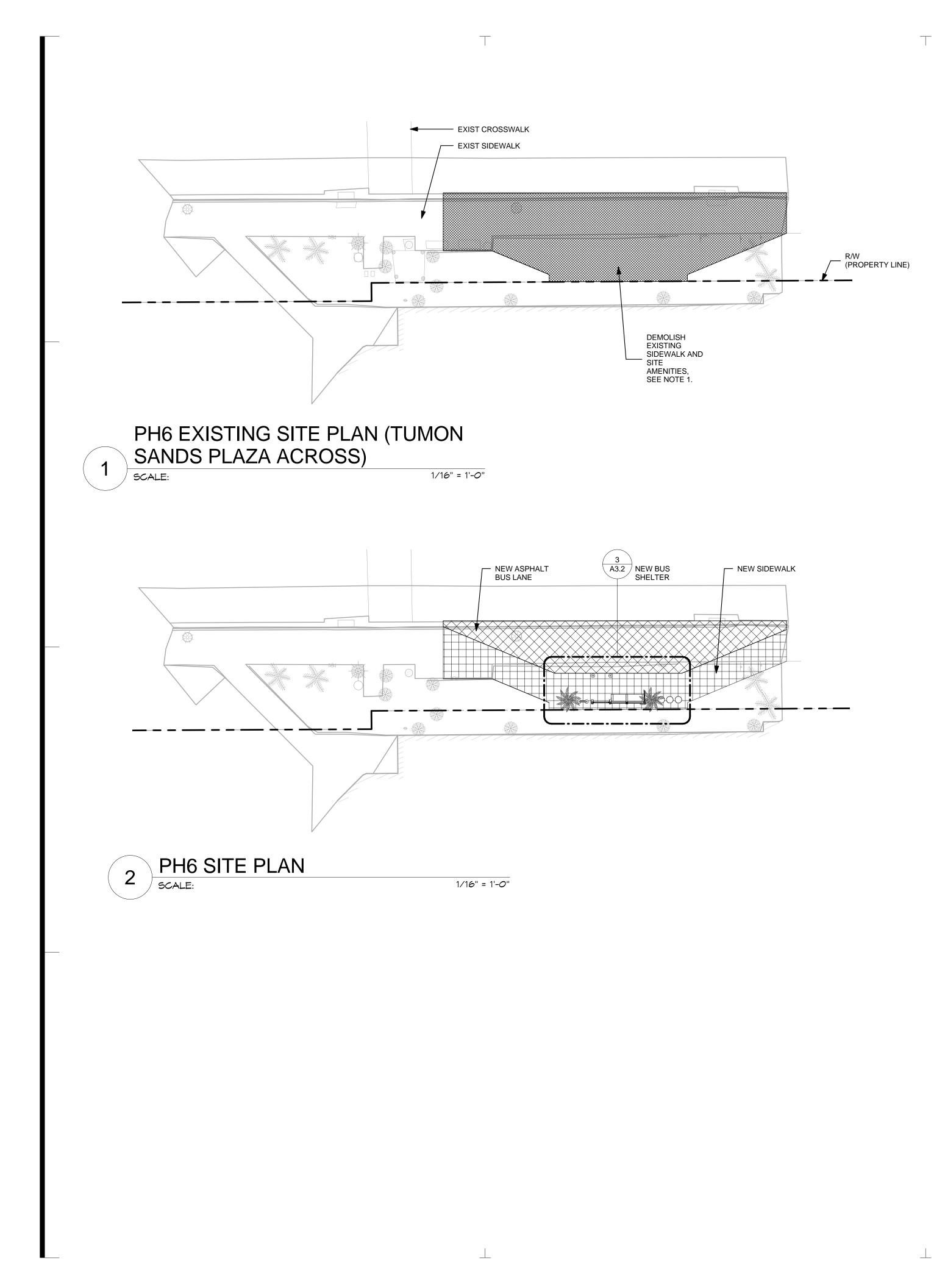
 $\bot$ 

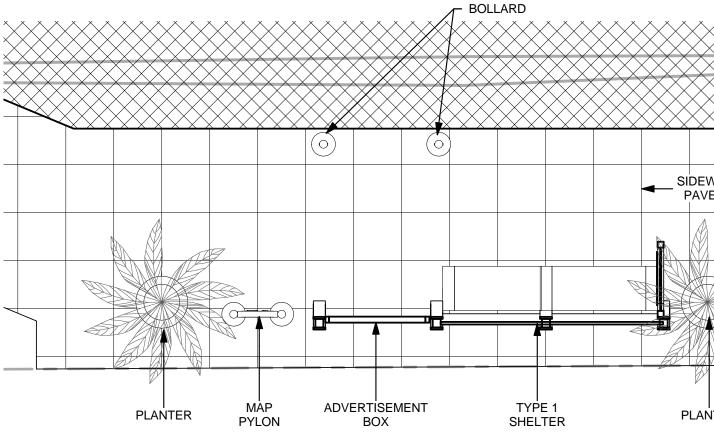
	No.	Description	Date		
AL D					
3					
νLY					
ING. TH					
IOTEL					
10A. G					
	Tani	guchi Ruth Makio Arcl	hitects		
	100 Clif Tel.: ((	f Business Center, P.O. Box EA, Agana, 671) 475-8772 • Fax.: (671)	GU 96910 472-3381		
		nitecture ning			
	Inte	rior Design			
		EBY CERTIFY THAT THIS PLAN WAS P			
	B,	y me or under my direct supervi Date:			
	Pro	ject:			
	Gl	JAM VISITORS BURE	AU		
	7	TUMON BUS SHELTE PROJECT	R		
	<b>+•</b> •••				
	Title				
		PHASE 4 - ALT. B	חו		
			ت.		
	-	INAL RFP DOCUMEN	STI		
		aned: TRMA			
	Draw				
	Chec				
	Supv	MMM			
	Scale	As indicaled	4		
32'	Date	3/31/16			
	N	ot No.   File <i>O</i> .			
8'	Draw	ing No.			
		A3_1			
SCALES	Shee	et No. of			

REVISIONS



IF SHEET IS LESS THAN 24" X 36" Reduced PRINT – USE GRAPHIC SCALES









# RECYCLING BIN PLANTER

### **NOTES**

- DEMOLISH EXISTING SIDEWALK PER STRUCTURAL REQUIREMENTS FOR SHELTER FOUNDATION AND ELECTRICAL WORK.
   MATCH EXISTING SIDEWALK PAVERS.
   PRODUCTS SHALL BE EQUAL OR BETTER TO BUS SHELTERS AND ACCESSORIES BY BRASCO INTERNATIONAL.
   BUS SHELTERS AND ACCESSORIES SHALL COMPLY WITH GUAM BUILDING REQUIREMENTS.
   PROVIDE SOLAR POWERED BUS SHELTER LIGHTING.
   REFER TO TOPOGRAPHIC SURVEY INCLUDED WITH THE DESIGN-BUILD RFP DOCUMENTS.
   PHASE 11 IS LOCATED AT THE EXISTING LOTTE HOTE

- PHASE 11 IS LOCATED AT THE EXISTING LOTTE HO BUS STOP. PROVIDE TYPE 1 SHELTER AND SAME AMENITIES AND SITE IMPROVEMENTS AS PHASE 10 PROVIDE TOPOGRAPHIC SURVEY & ENGINEERING WORK WORK.

LY NG. TH OTEL 10A. 3	
	TRMA
	I HEREBY CERTIFY THAT THIS PLAN WAS PREPARED BY ME OR UNDER MY DIRECT SUPERVISION DATE: Project:
	GUAM VISITORS BUREAU TUMON BUS SHELTER PROJECT
	PHASE 6 - ALT. BID FINAL RFP DOCUMENTS
	Designed. TRMA Drawn: TRMA Checked: CTC Supv: MMM Scale: As indicated
32'	Date: 3/31/16 Project No. File

NO.

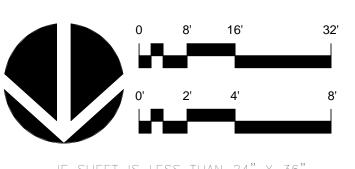
A3.2

REVISIONS

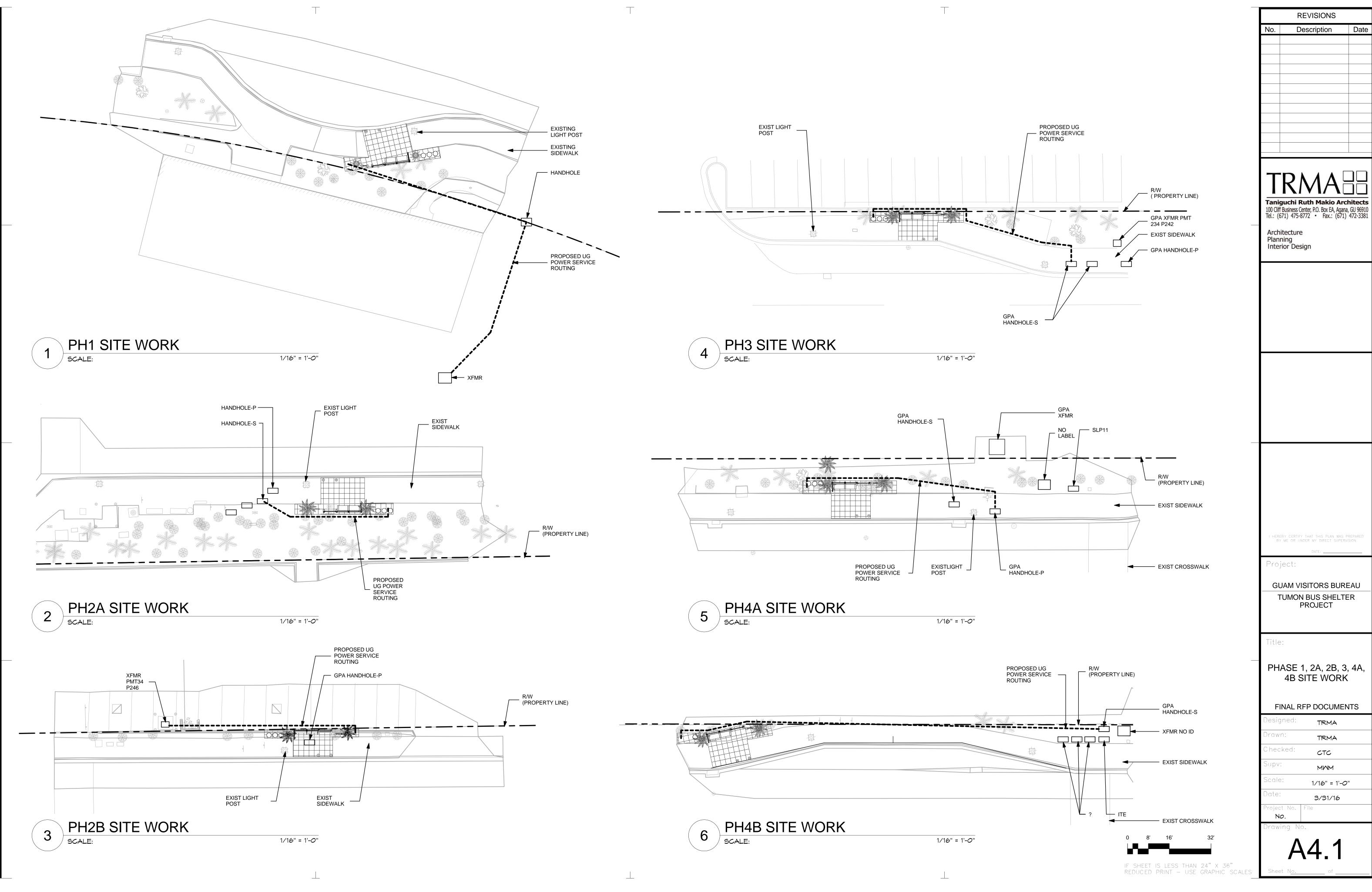
Description

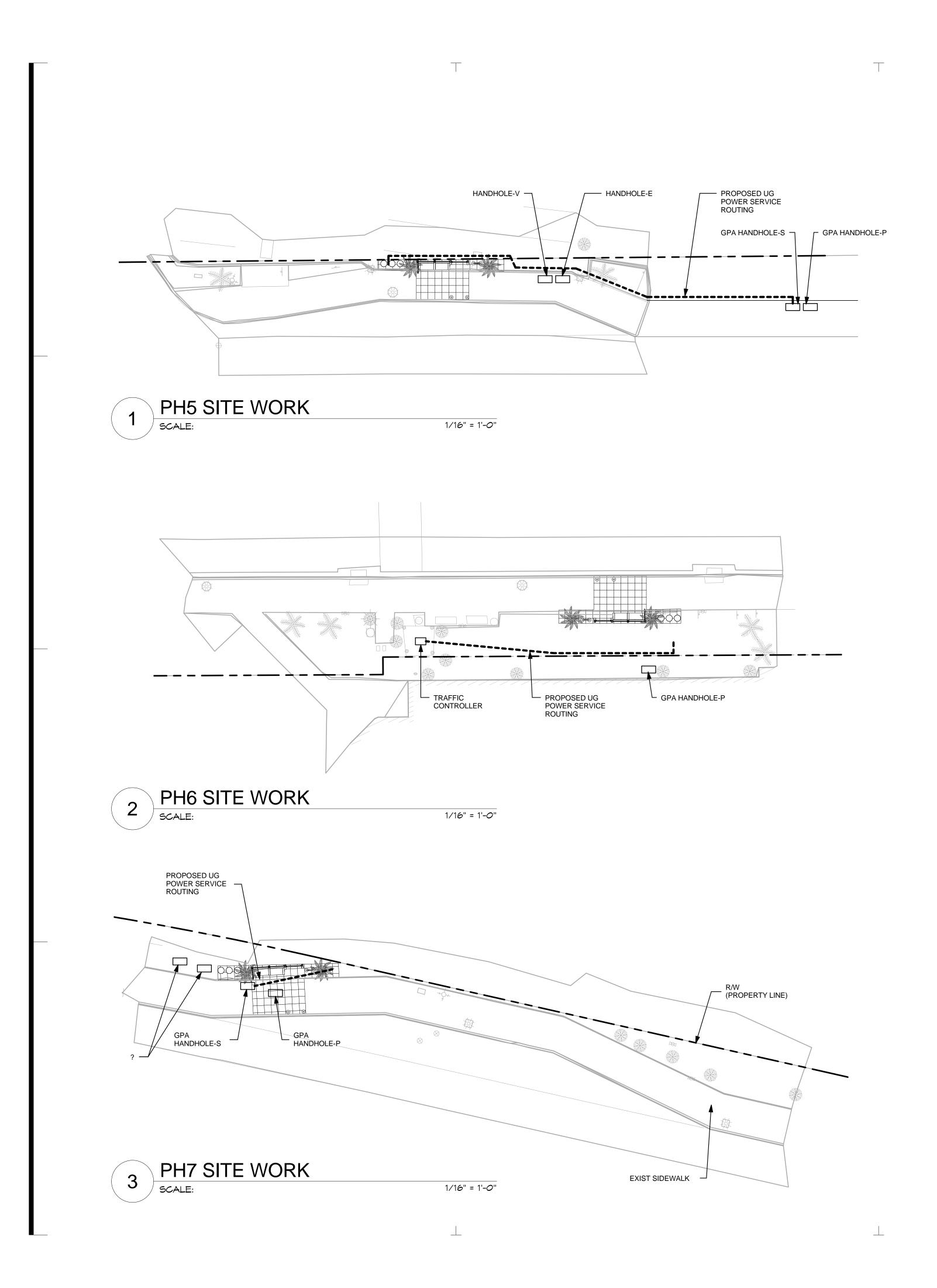
Date

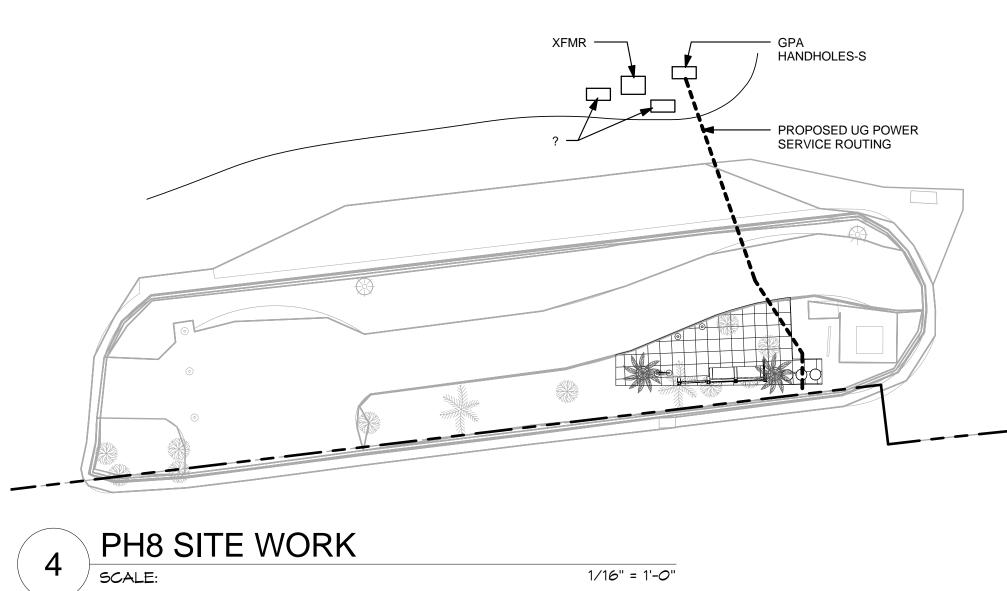
No.

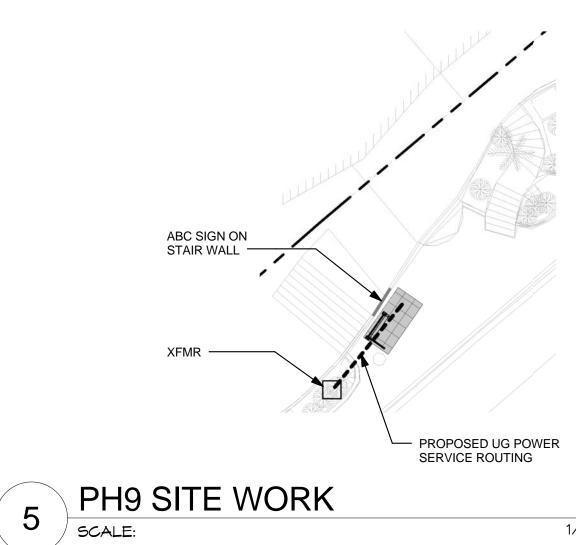


IF SHEET IS LESS THAN 24" X 36" Reduced Print – USE graphic scales









1/16" = 1'-0"

1/16" = 1'-0"

	TRMA
	Architecture Planning Interior Design
	I HEREBY CERTIFY THAT THIS PLAN WAS PREPARED BY ME OR UNDER MY DIRECT SUPERVISION DATE:
	Project:
	GUAM VISITORS BUREAU TUMON BUS SHELTER PROJECT
	Title:
	PHASE 5, 6, 7, 8 , 9 SITE WORK
	FINAL RFP DOCUMENTS
	Designed: TRMA
	Checked: CTC
	Supv: MMM
	Scale: 1/16" = 1'-0"
	Date: 3/31/16
	Project No. File No.
32'	Drawing No.
N 24"X 36"	A4.2
E GRAPHIC SCALES	Sheet No of

REVISIONS

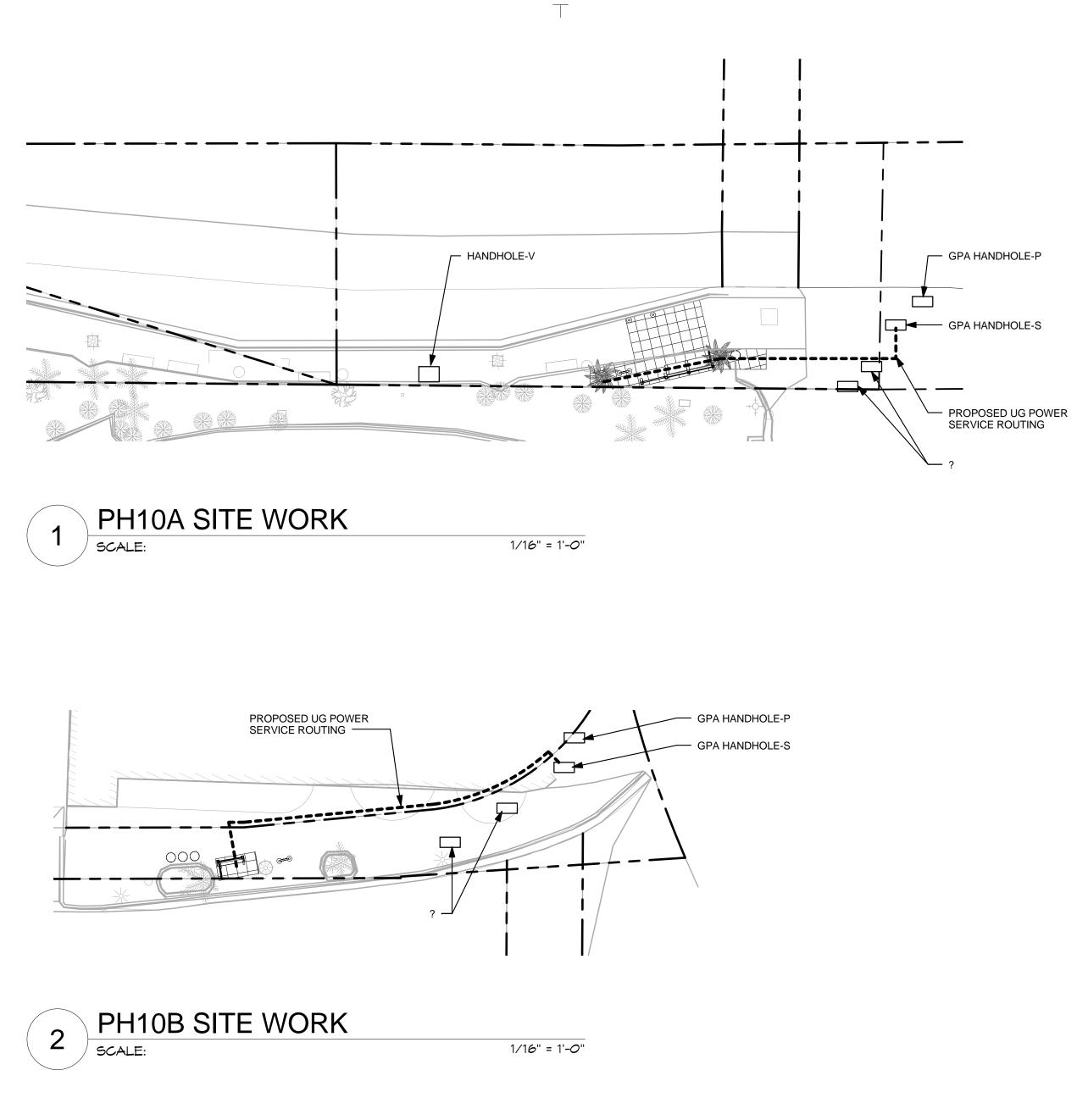
Date

Description

No.

0 8' 16' 

IF SHEET IS LESS THAN REDUCED PRINT – USE



 $\top$ 

	REVISIONS				
	No.	Description	Date		
	Taniguchi Ruth Makio Architects 100 Cliff Business Center, P.O. Box EA, Agana, GU 96910 Tel.: (671) 475-8772 • Fax.: (671) 472-3381 Architecture Planning Interior Design				
		EBY CERTIFY THAT THIS PLAN WAS PL Y ME OR UNDER MY DIRECT SUPERVI			
	Pro	<sub>DATE:</sub>			
		·			
		JAM VISITORS BURE			
	PROJECT				
	Title	2.			
	Pł	ASE 10A, 10B S WORK	ITE		
	F	INAL RFP DOCUMEN	ITS		
	Desig	ned: <b>TRMA</b>			
	Draw	IRMA			
	Chec				
	Supv Scale				
	Date	1/16 = 1-0	1		
	Projec	3/31/16 et No. File			
		<i>o.</i> ing No.			
		A4.3			
S	Shee	et N <u>o.</u> of			

 $\top$